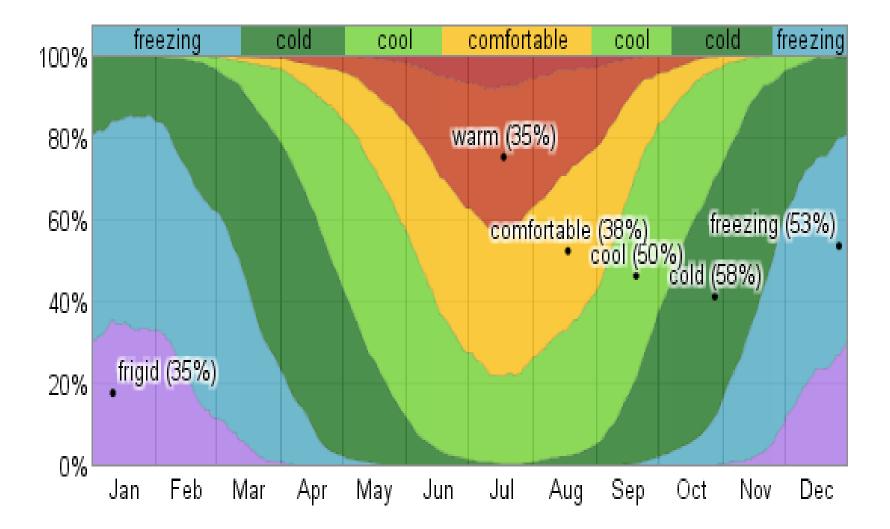


Weather

A

E



MEP

CM

Weather

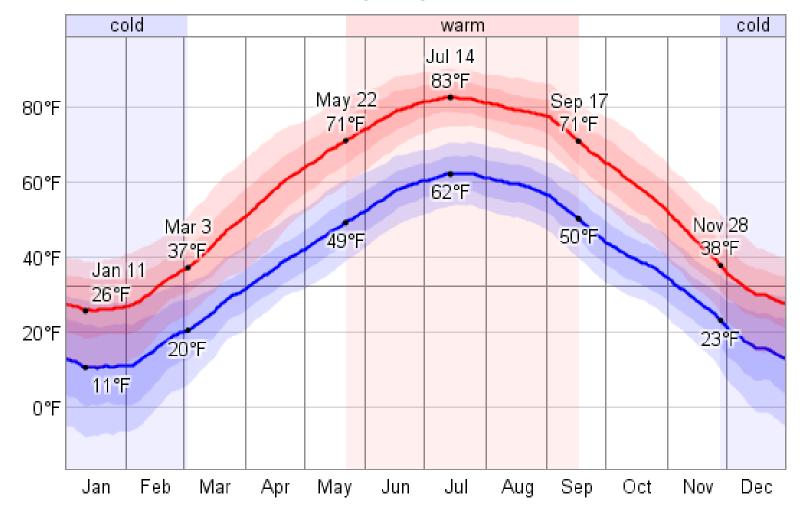
E

A

Average High Low Temp

MEP

CM



Site

Å


E

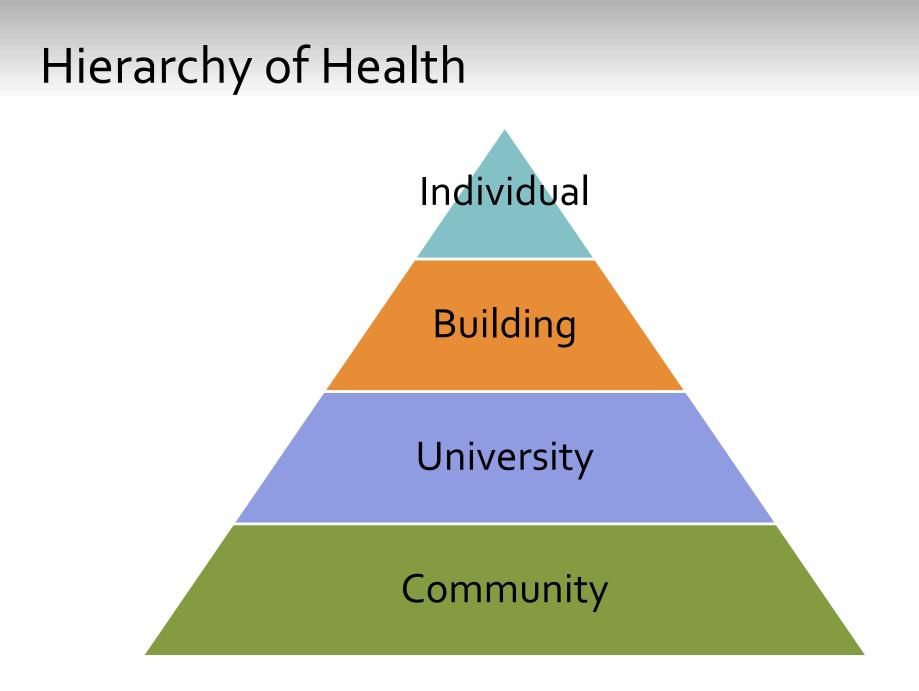


MEP

CM

Total Value to the Owner





Our Choice

E

Ą



MEP

CM

_CFM

IB BB

Decision Matrix

E

Å

ŧ	ALL)	ESES ESES		
Concrete +UFAD	Steel +ACB	Project Goals	Steel +VAV	
3	3	Lighting and Views	2	2
2	2	Site Relations	3	3
2	2	Effectiveness	2	2
3	3	Learning Conduciveness	3	3
3	4	Comfort	3	4
3	3	Environmental Impact	2	2
3	3	Aesthetics	4	4
3	3	Campus Meeting	4	4
3	3	Value	4	4
3	4	Schedule	3	3

MEP

CM

28	30		30	31
----	----	--	----	----

Decision Matrix

E



LCFM

CM

Concrete + UFAD	Steel +ACB		Steel + VAV	Steel + ACB
28	30	Total Points	30	31
\$6.9	\$6.7	Value for Cost [*]	\$6.4	\$6.6
\$183	\$191	$FirstCost^*$	\$181	\$193
\$11	\$11	O+M Cost [*]	\$12	\$12

MEP

Å

Decision Matrix

E

8 AN

Å



LCFM

CM

Why?				
 Easier for Every Profession Favorable to Sustainable Design 	 Awesome Learning Experience Challenging Design Iconic Doncept 			
Why Not?				
 More "Conventional" Building Shape Too Many Spaces Created 	 Very Difficult for MEP Systems Way too Many Spaces Created Challenge to Justify Costs/Value 			




Å

Architecture

CM

LCFM





EMBRACE

Å

Best Conditions

Minimum

- Natural Light
- Fresh Air
- Aesthetically Pleasing
- Efficient People Flow
- Icon


A

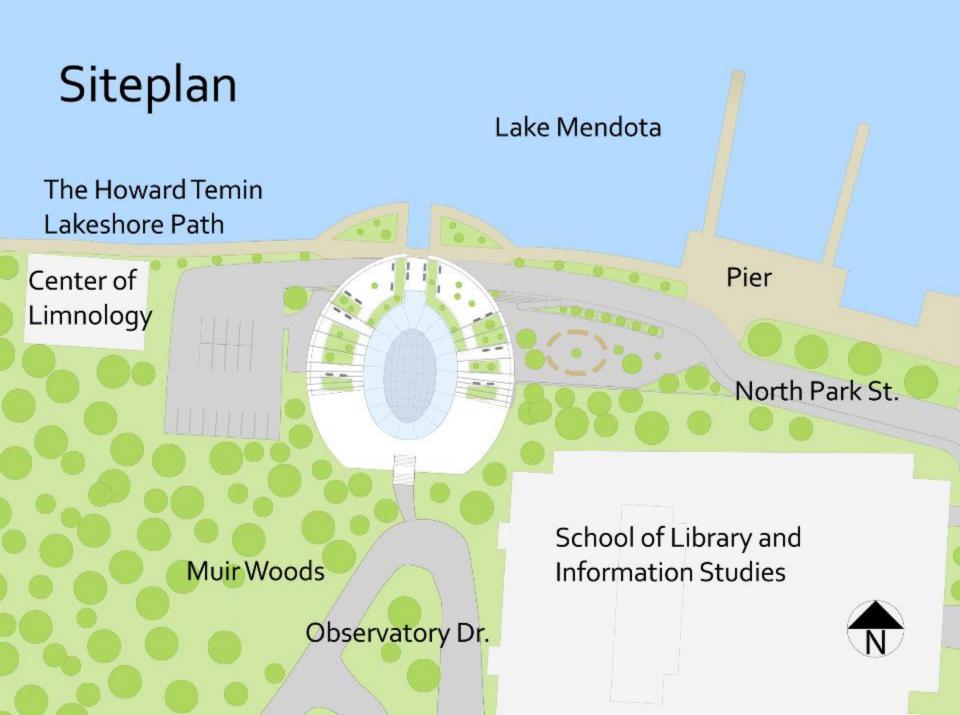
- Right Room Proportions
- Good Acoustics


EMBRACE

Extra

- Nutritious Food
- Encourages Exercise
- Icon
- Sust<mark>ai</mark>nable
- Flexible
- Connection to the Site





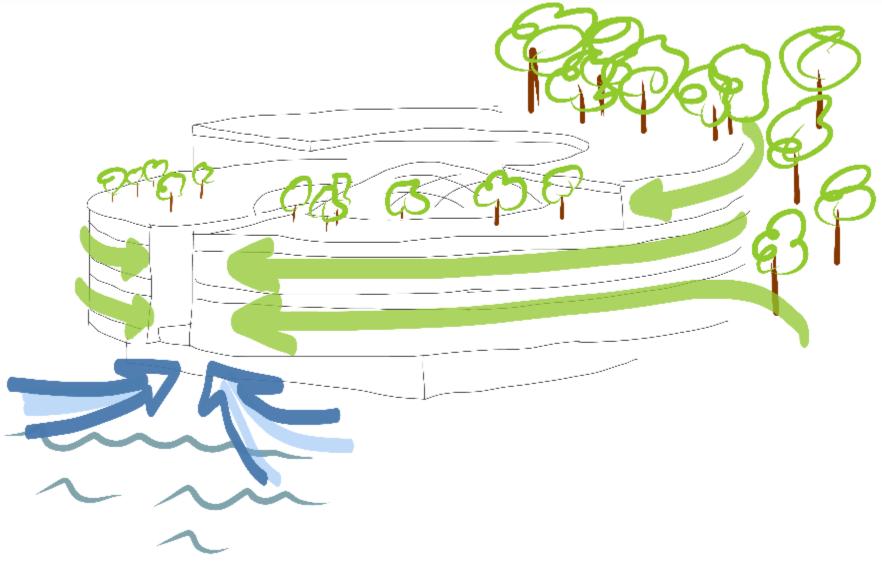




Elements Meet

E

Ą



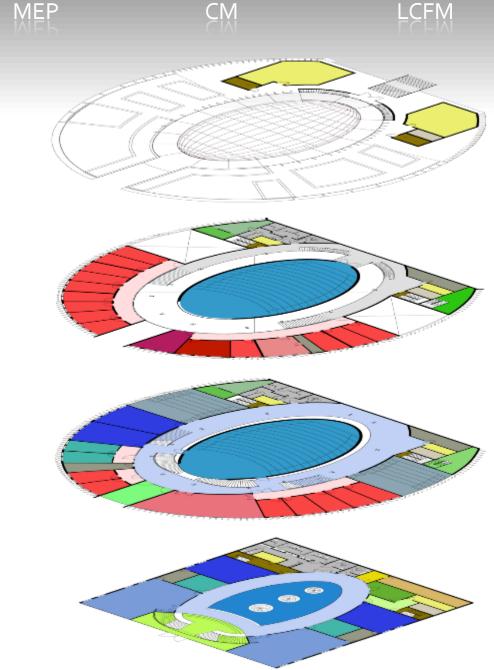
MFP

CM

CFM

Floors

Å



Room Legend

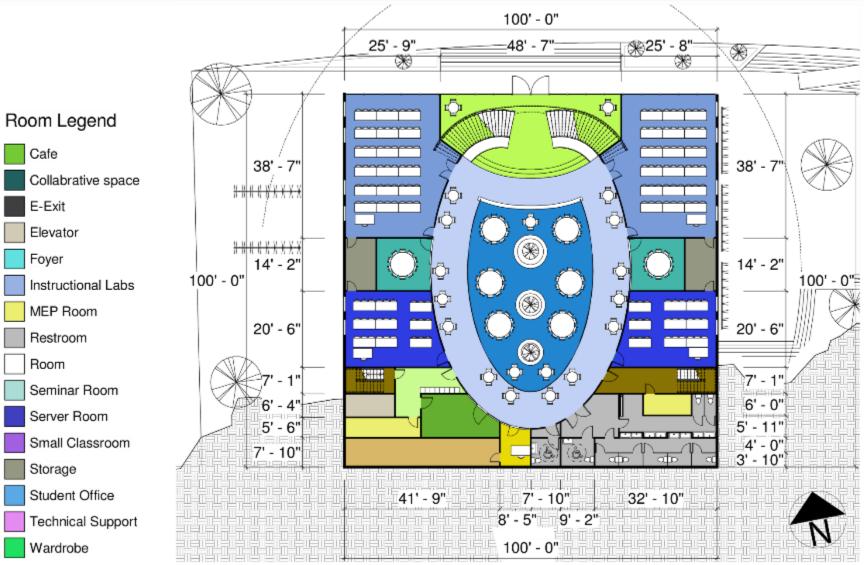
Adm. Ass. Office Auditorium Cafe Change **Collaborative Space** E-Exit Elevator Faculty Lounge Faculty Office Foyer Hall Instructional Labs Kitchen Kitchen Storage



1st Floor

E

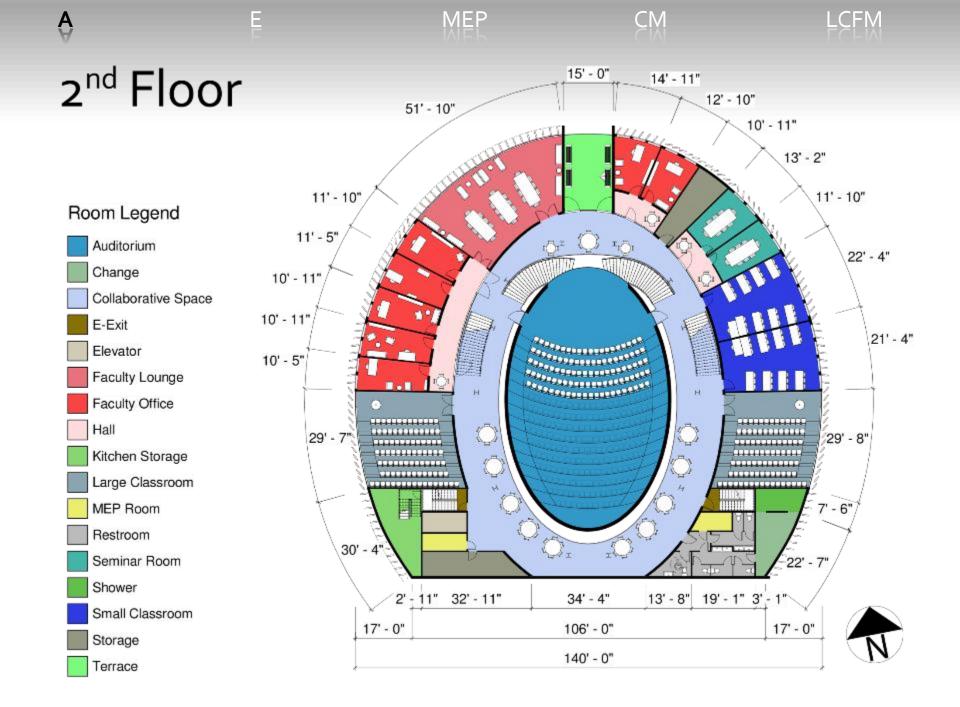
Å

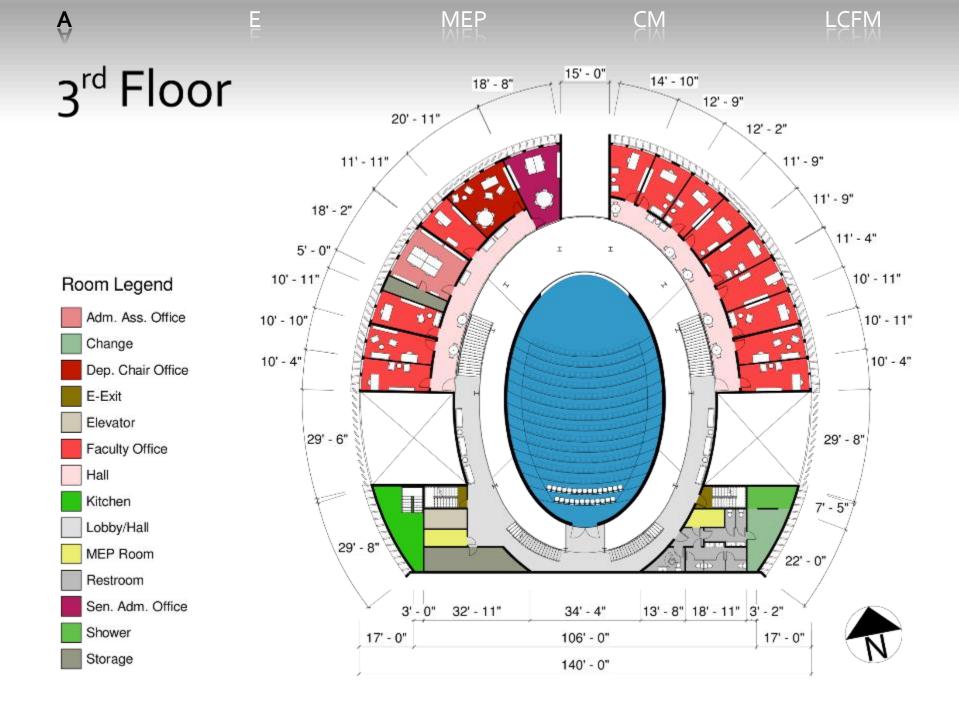


MEP

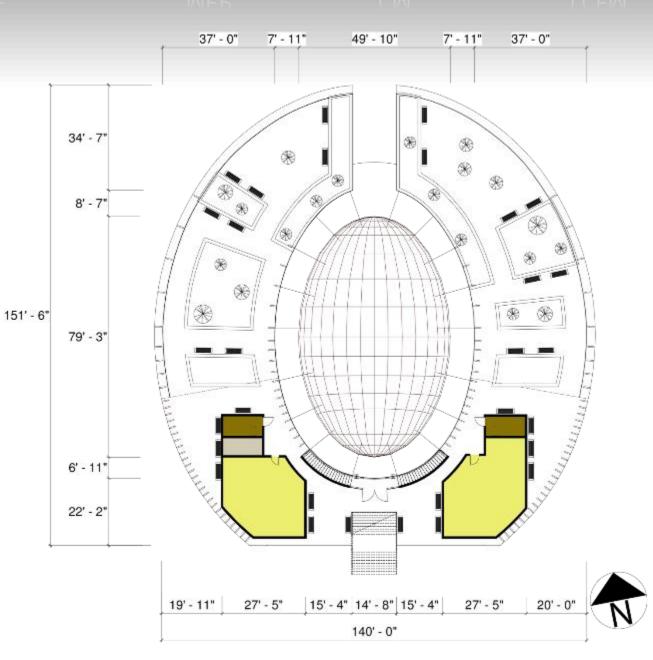
CM

I CFM









CΜ

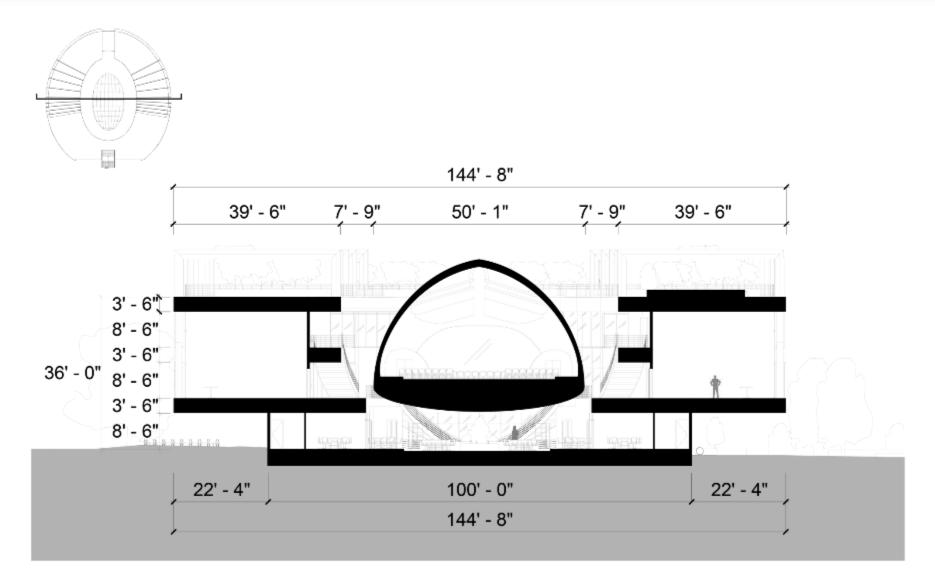
LCFM





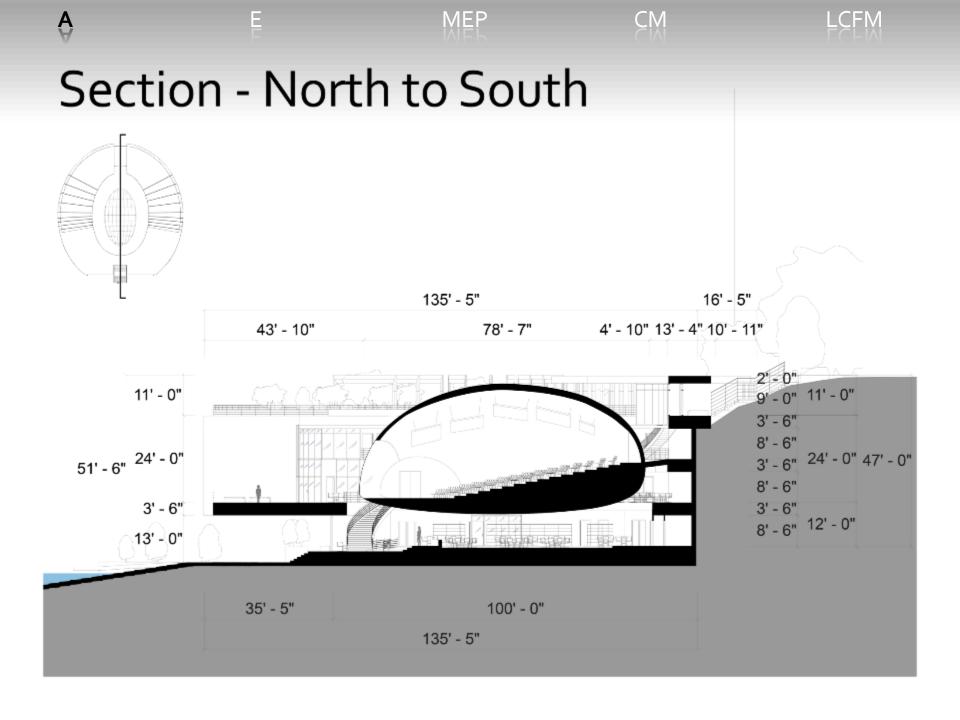
Section - West to East

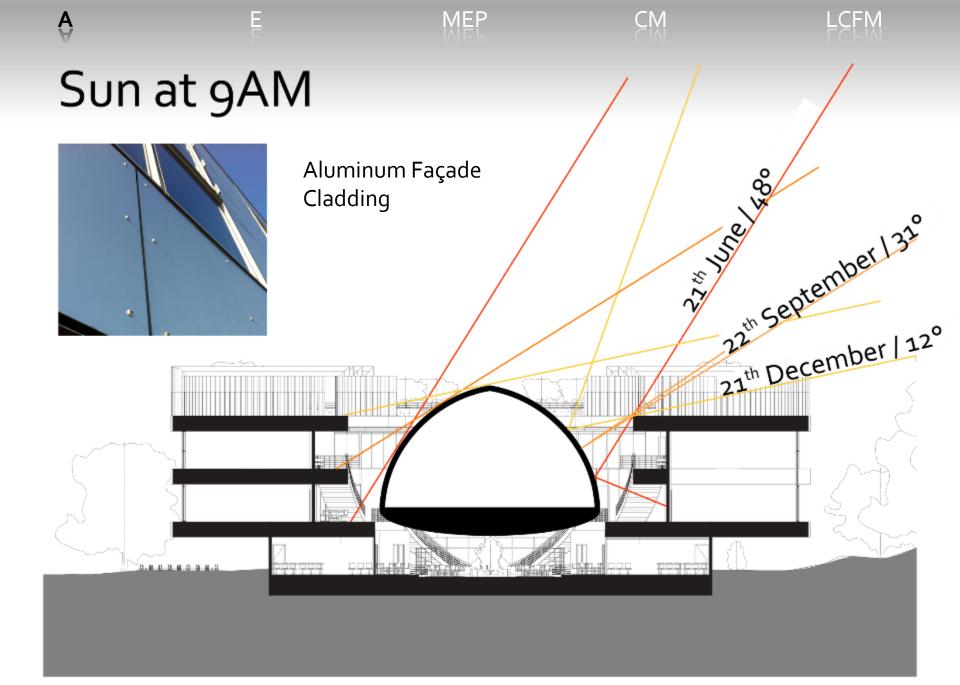
Å



MEP

CM



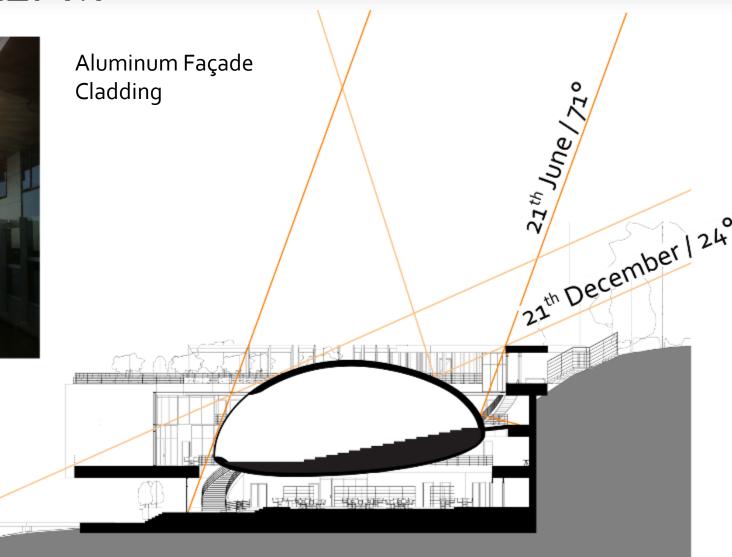


Sun at 12PM

E

Ą





CΜ

LCFM

Professor McKay

- A random day in the life

Shower

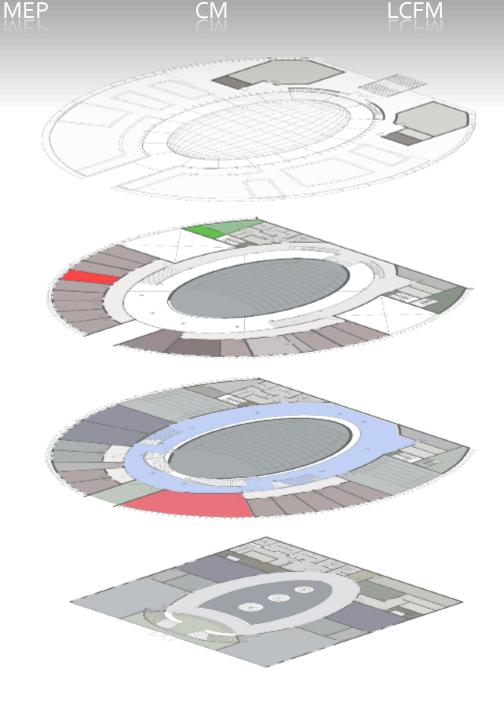
Ą

Meeting with Colleagues

Lunch


Work in Office

Meeting with Student









Rebecca

- 1st year PhD Student

E

Preparing Lecture

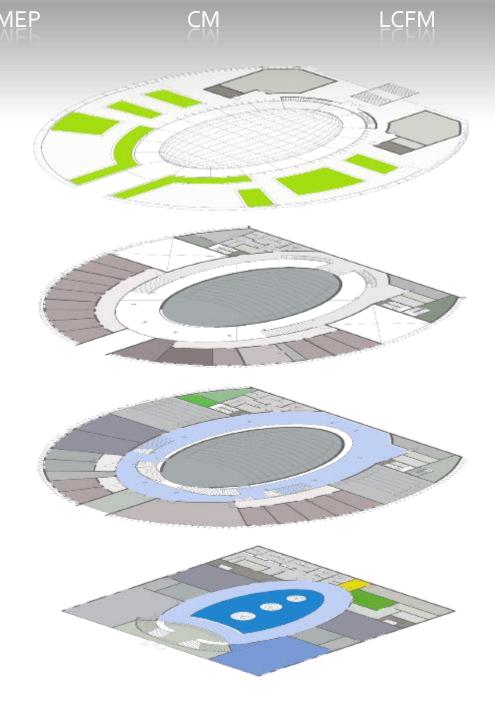
Spare Time

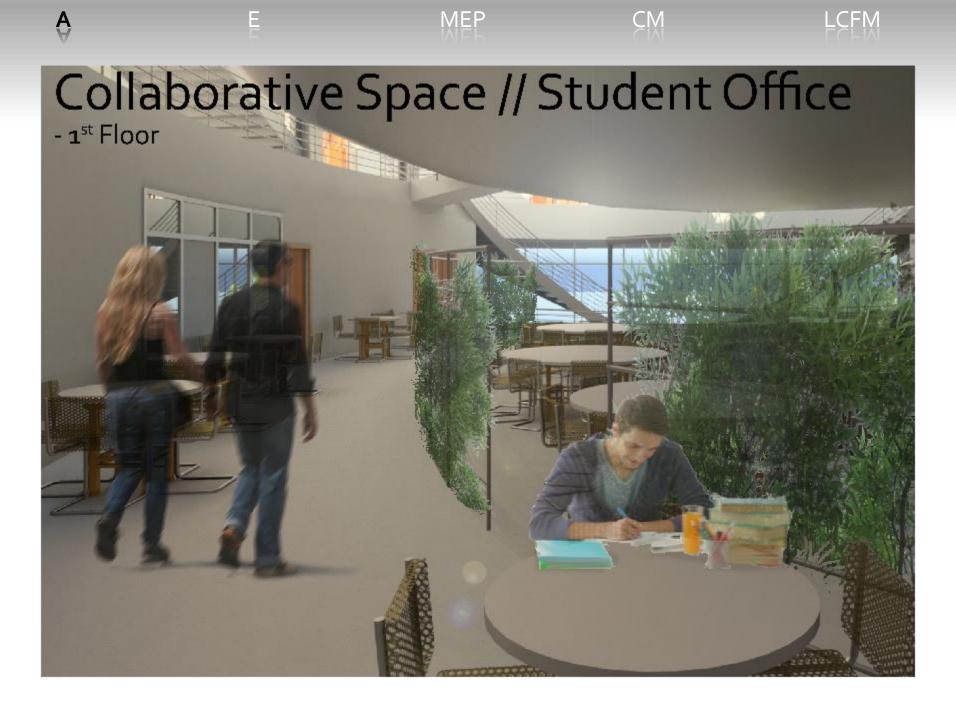
Lunch

Ą

Teaches

Meeting with Professer





Cafe - Fuel for the mind

Slow Food

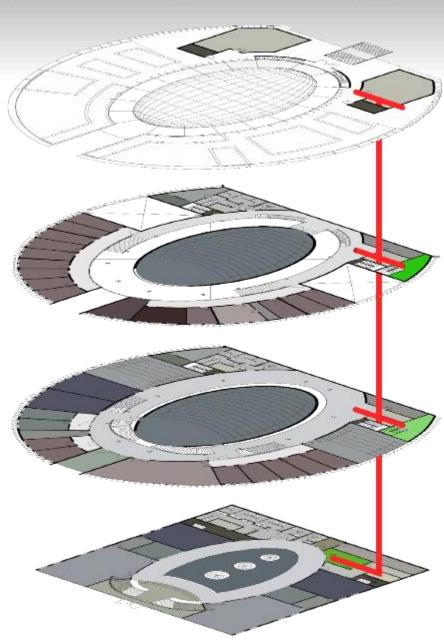
Ą

Produced in the Building

E

Access to all Floors






CM

CFM

MFP





Mike - Visiting Conference Attendee

Expectations

Arriving

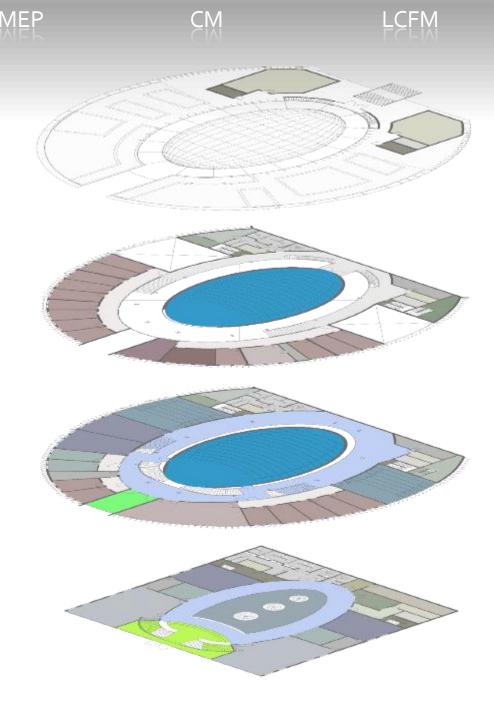
Ą

Conference

Café

Scenic walk


Starts wondering...











Jingxuan Yue

E

MEP

CM

LCFM



Structural

Load Estimation

E

Dead Load <u>Self-Weight</u>

• Steel

Ą

Deck + Concrete:~46 psf Structural Member:~62plf

Concrete

Concrete: ~8o psf

Fixed Equipment: 30 psf

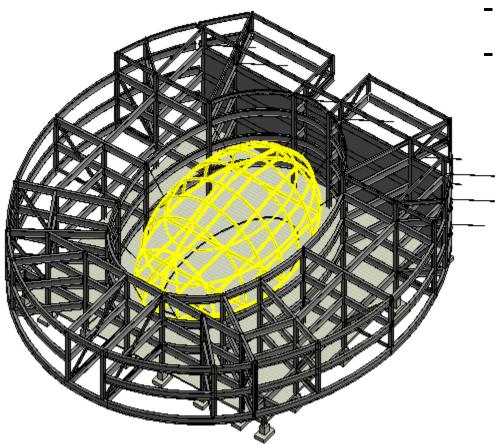
Live Load Assembly Area: 100 psf Auditorium: 60 psf Classroom: 40 psf Corridor: 100/80 psf Office: 50 psf Roof: 20 psf *Partition: 15 psf

	Wind Load (kip)		Seismic (kip)	Snow (psf)
	Floors	Roof	Base	Roof
Heart	47	23.5	150	36
Embrace	50	25	215	36+ Effect of Snow Drifting Auditorium: o

Structural System

Ē

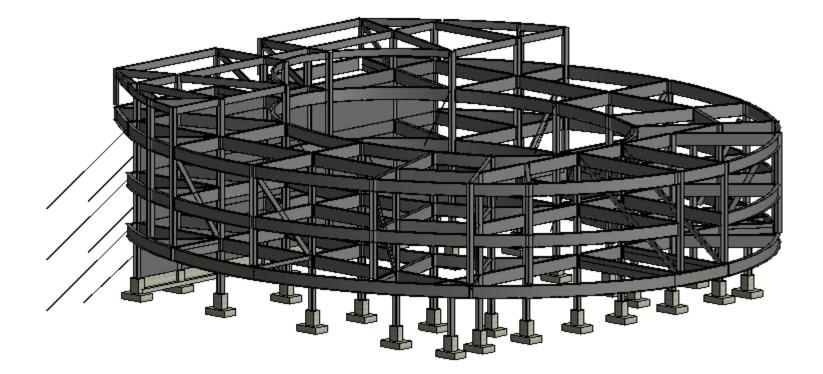
A



- Perimeter Building
- Central Auditorium

Perimeter Building

Ē

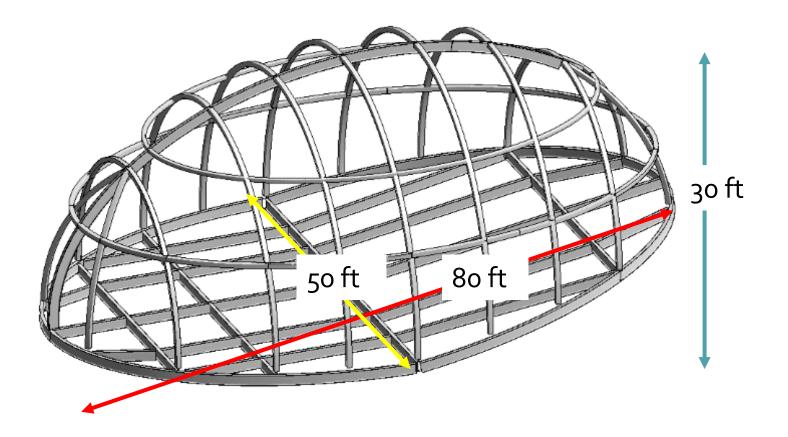


MEP

CM

Auditorium

E



MEP

CΜ

LCFM

Challenges

Ē

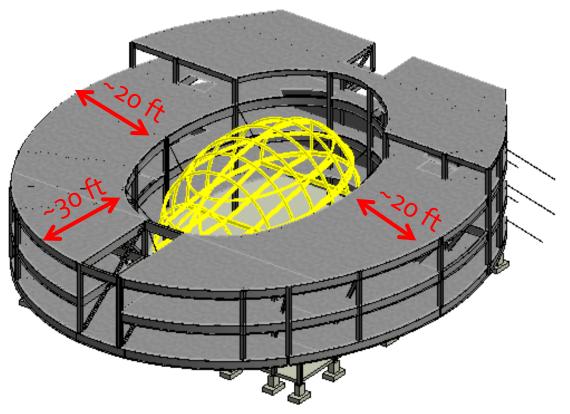
A

- Perimeter Cantilever

CEN

- Auditorium

CM

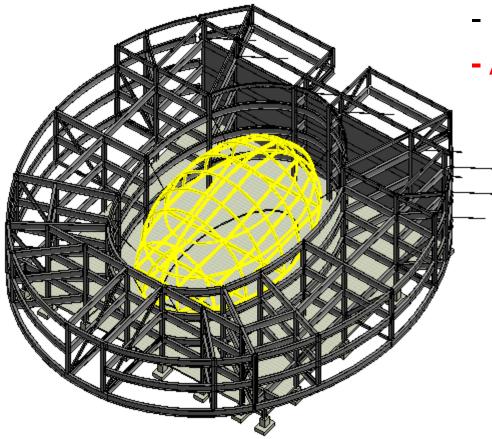


ЛFР

Challenges

E

A



- Perimeter Cantilever

CEN

- Auditorium

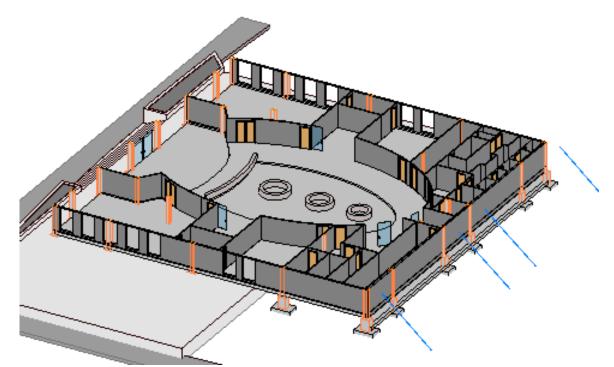
 $\overline{C}M$

ΛFΡ

Floor Plan – 1st floor

E

A

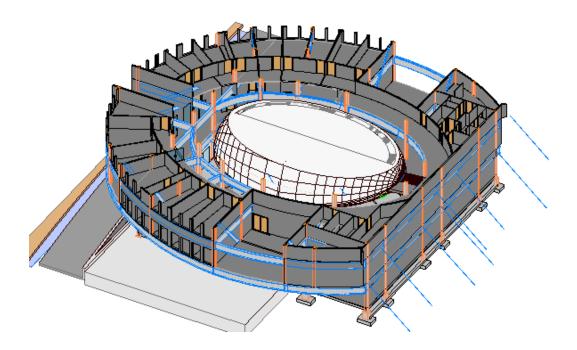


Column:W14X132 Girder: W24x94 @ Front Cantilever (Curved) Girder: W18x65 Other (Curved) Beam: W18x65 (Curved) Brace: W16x45 Composite Slab: 2" Deck + 4" Concrete Cover

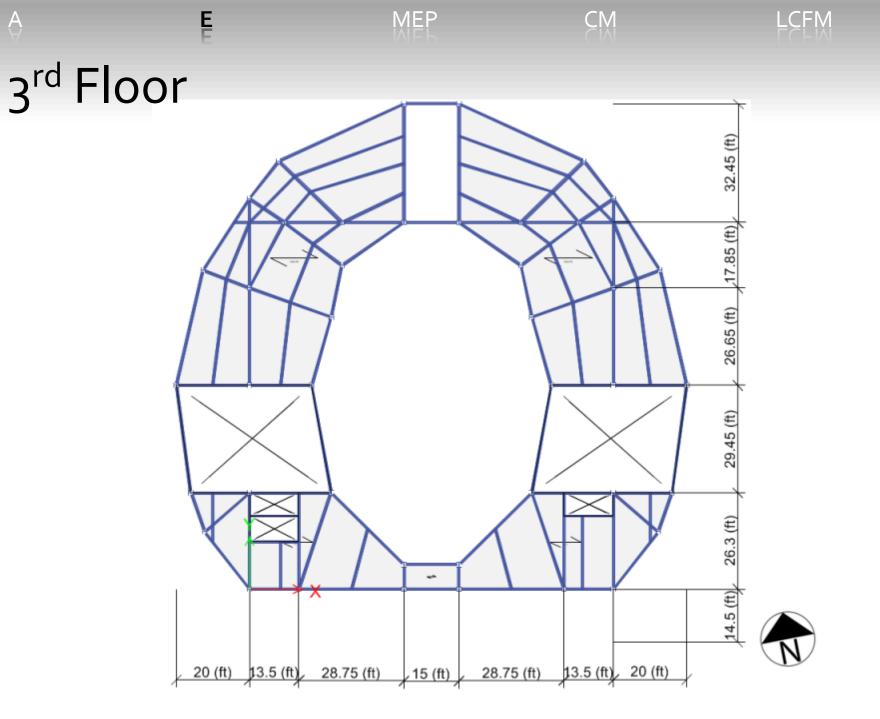
Floor Plan – 3rd floor

Ē

A



Column:W14X132 Girder: W24x94 @ Front Cantilever (Curved) Girder: W18x65 Other (Curved) Beam: W18x65 (Curved) Brace: W16x45 Composite Slab: 2" Deck + 4" Concrete Cover



Rearrangement with Architect

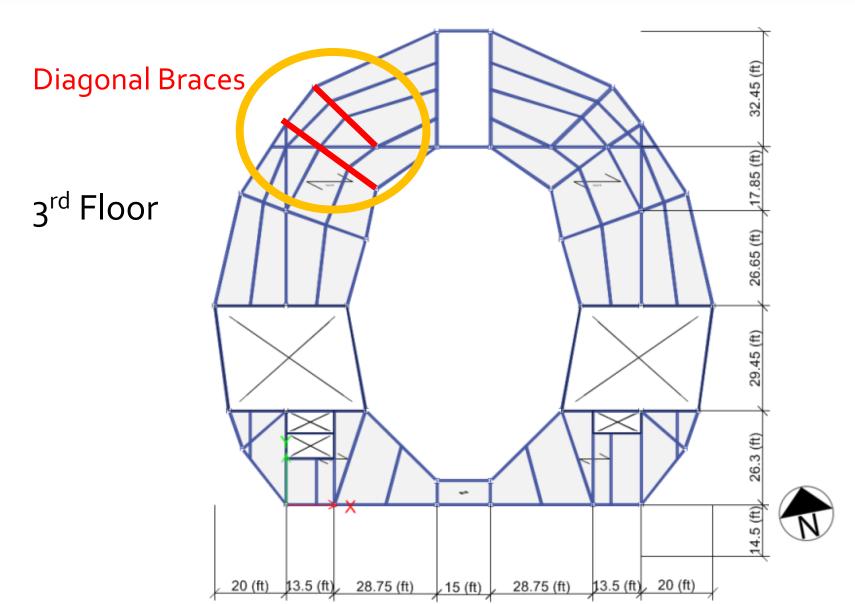
MEP

CM

CEM

E

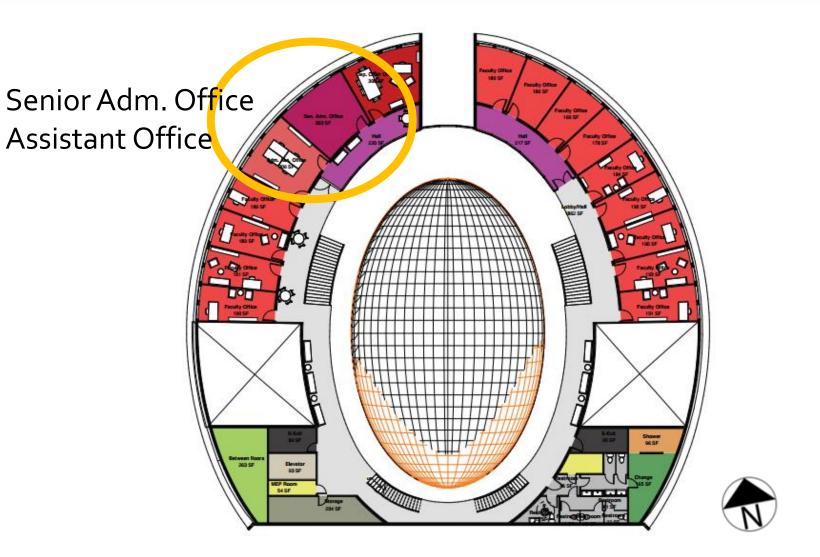
A



Previous 3rdFloor Plan

E

A



MFP

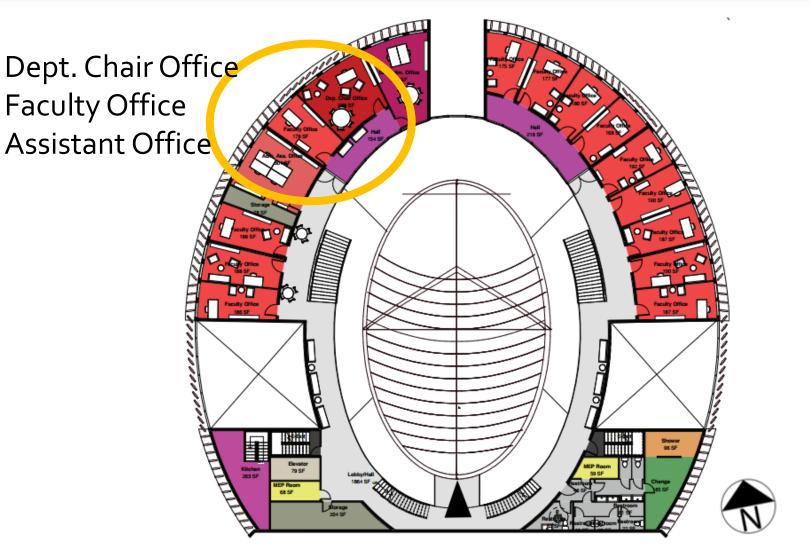
CM

CEM

Current 3rd Floor Plan

E

A



MFP

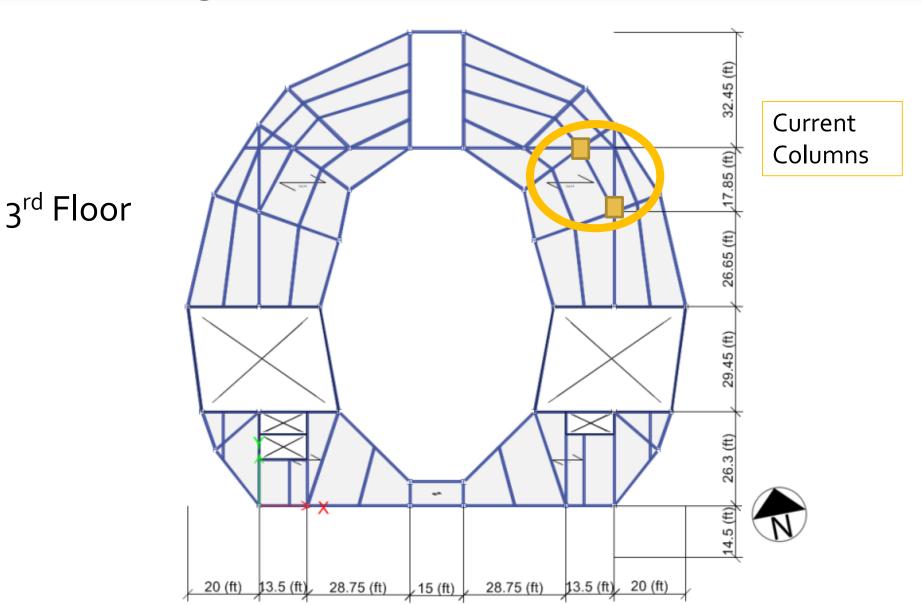
CM

Rearrangement with Architect

MEP

E

A

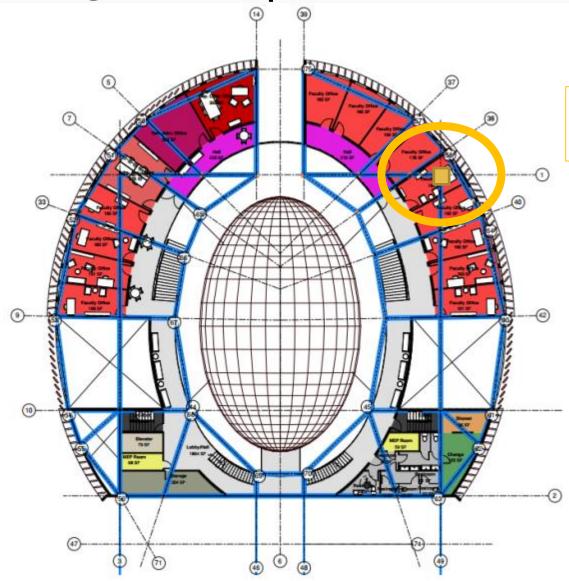


CM

Previous 3rd floor plan

E

A



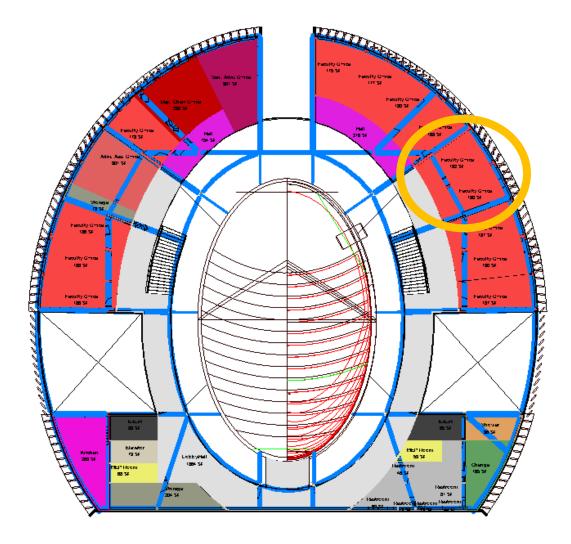
MEP

CM

Column in the faculty room!!!

Current 3rd floor plan

E



MEP

CM



Challenges

Ē


A

- Perimeter Cantilever

CEN

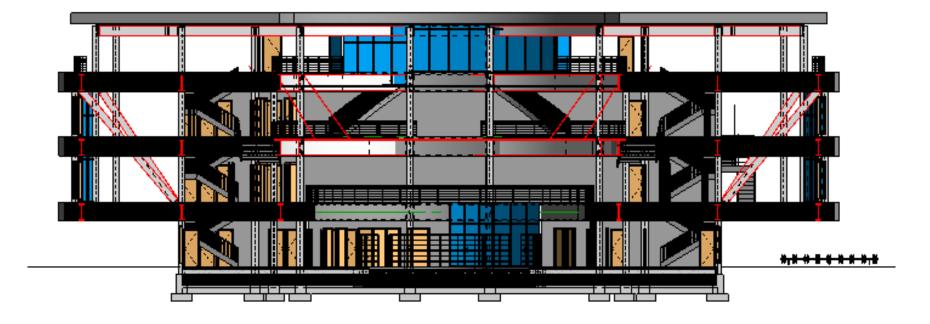
- Auditorium

CM



ЛFР

E



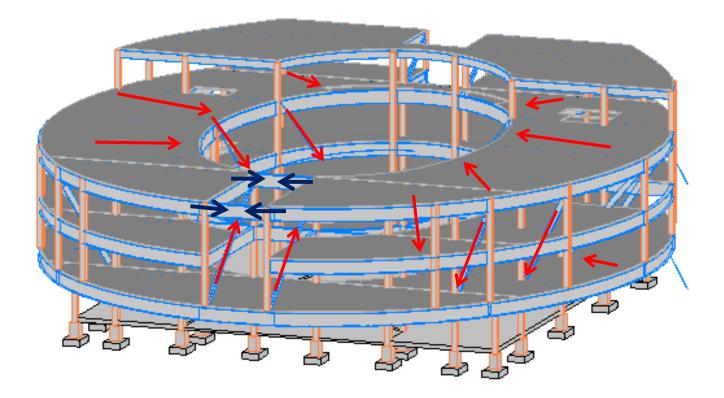
MEP

CM

LCFM

E

A



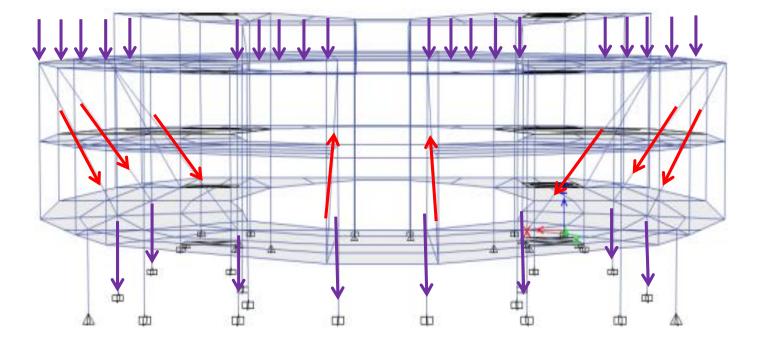
ЛFР

CM

CEM

Diagonal Braces – transfer vertical load to horizontal load

Ē

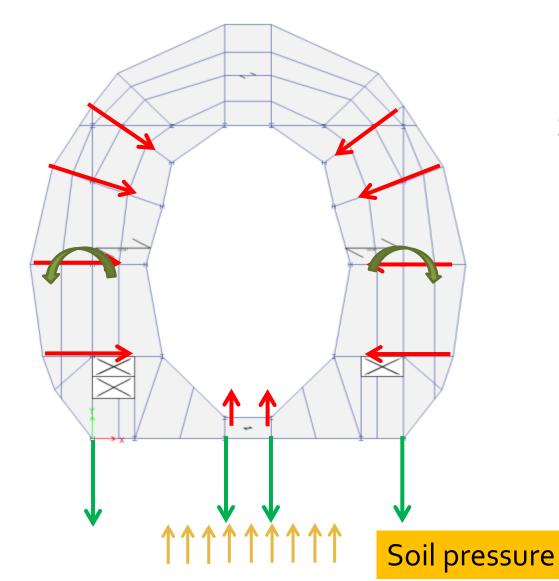


MEP

CM

LCFM

E



2nd & 4th Floor:

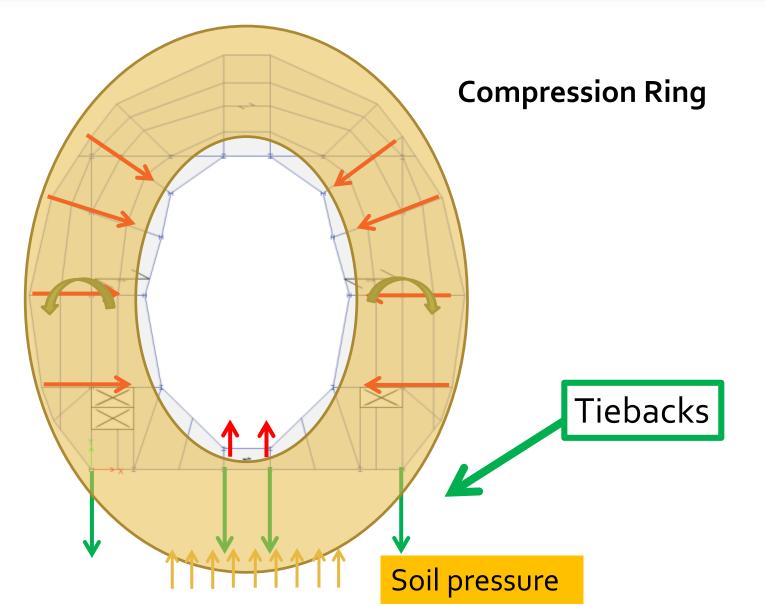
LCFM

CM

MEP

Diaphragm

E



MEP

CΜ

LCFM

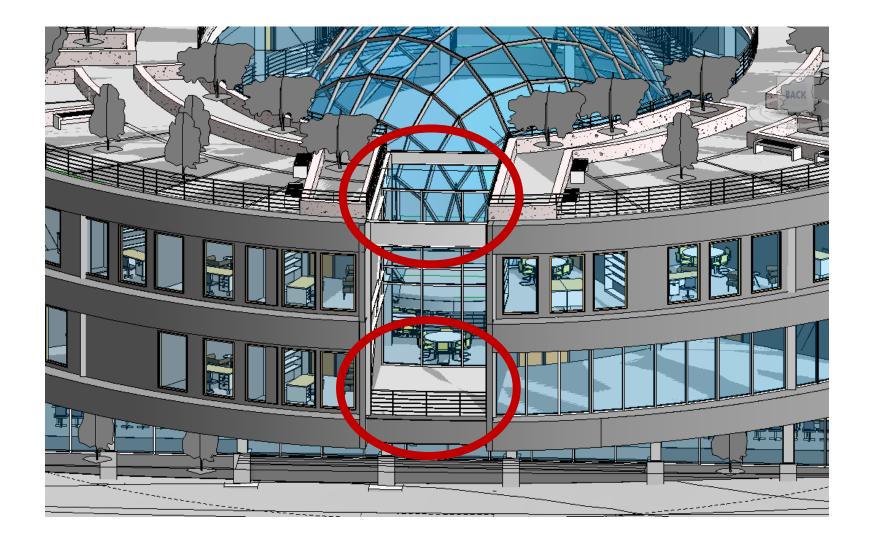
E Redesign with Architect: Front Terrace

MFP

A

CM

CEN




Cantilever- Hand Calculations

MEP

CEN

E

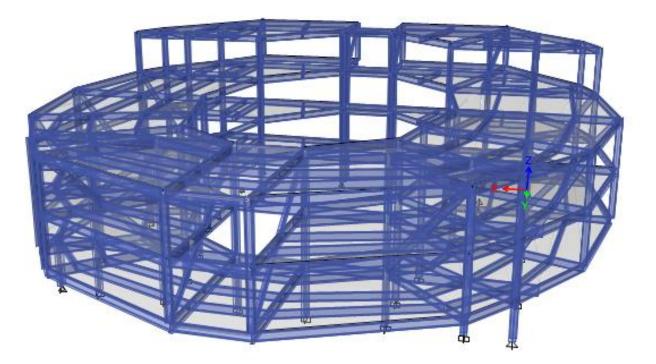
A



Cantilever - Etabs Modeling

Ē

A



MEP

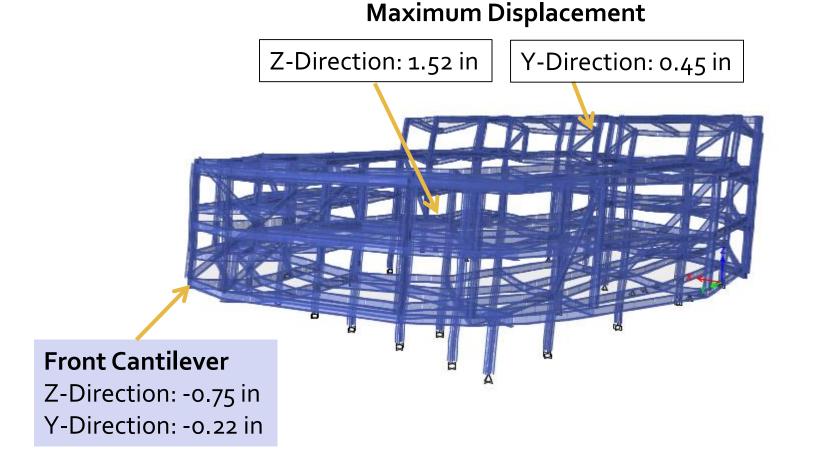
CM

Cantilever - Etabs Modeling

1FP

Ē

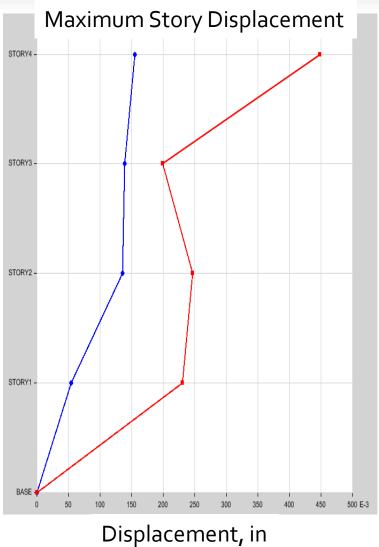
Ą



ЛFР

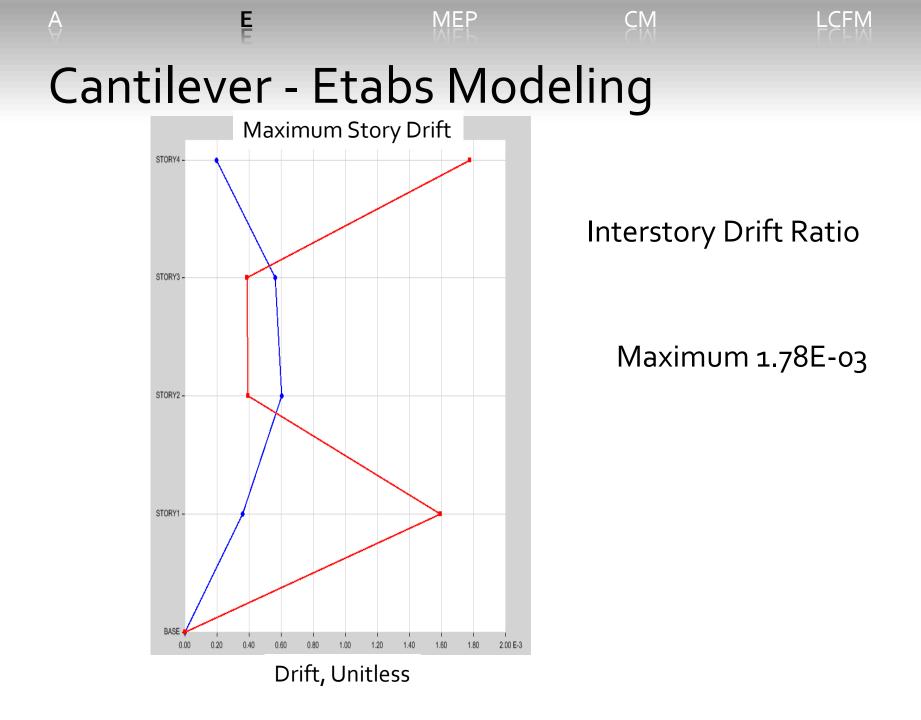
E

Ą



Story Displacement


Maximum 0.5 in



E

Ą

 $\mathbf{1}^{st}$ Mode




ΛFΡ

Torsion: T = 0.406 sec.

E

Ą

 $\mathbf{1}^{st}$ Mode




ΛFΡ

Y-Direction: T = 0.371 sec.

E

A

 $\mathbf{1}^{st}$ Mode



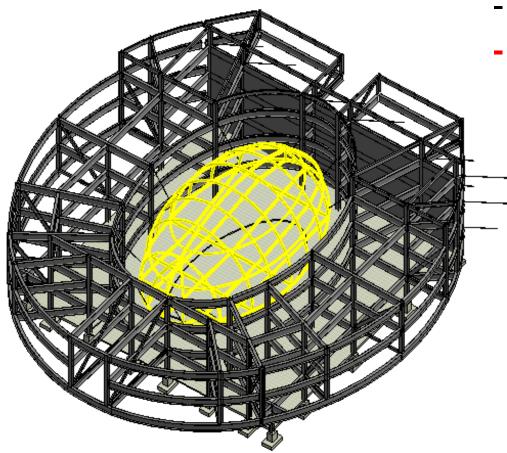
ΛFΡ

X-Direction: T = 0.31 sec.

Challenges

E

A



- Perimeter Cantilever

CEN

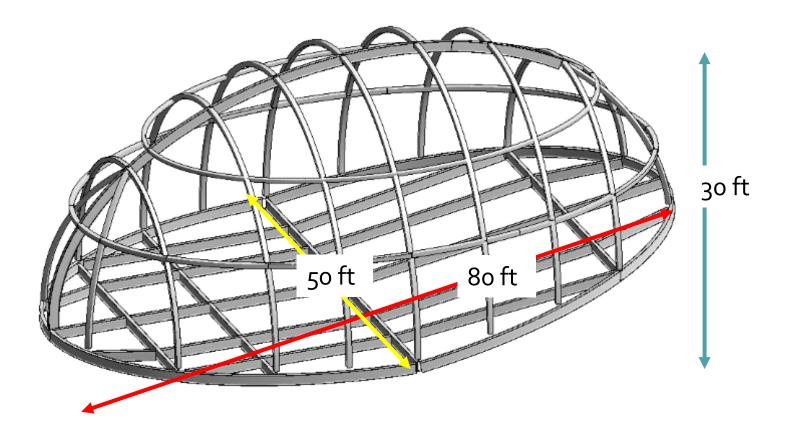
- Auditorium

 $\overline{C}M$

ΛFΡ

Auditorium

E



MEP

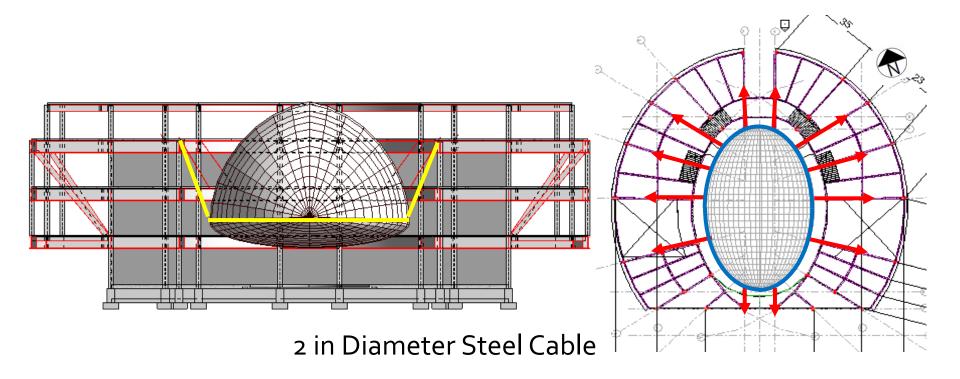
CΜ

LCFM

Auditorium

E

A



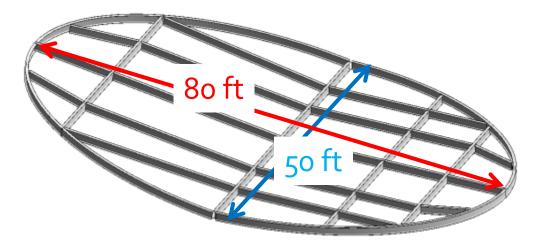
MEP

CM

CFM

Auditorium – Lower Half

ЛFР




E

A

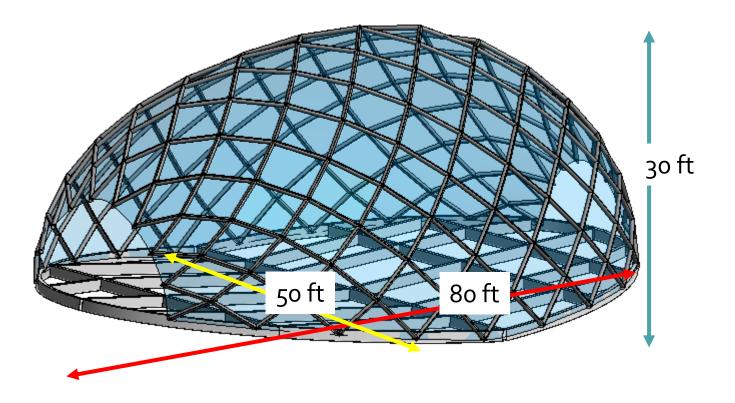
Girder: W30 x 108; W27 x 84 Beam: W21 x 62; W18 x 55; W14 x 26 Max Deflection: 2 in

CM



Auditorium

E



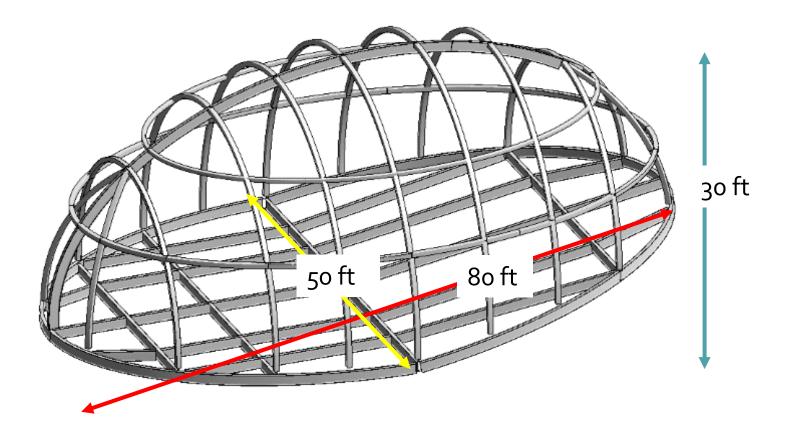
MEP

CΜ

LCFM

Auditorium

Ē



MEP

CΜ

LCFM

Auditorium – Upper Half

E

Comparisons

	Diagrid	Parallel
Pros	Aesthetics	Easier to Construct
Cons	May be hard to construct Cost	Buckling

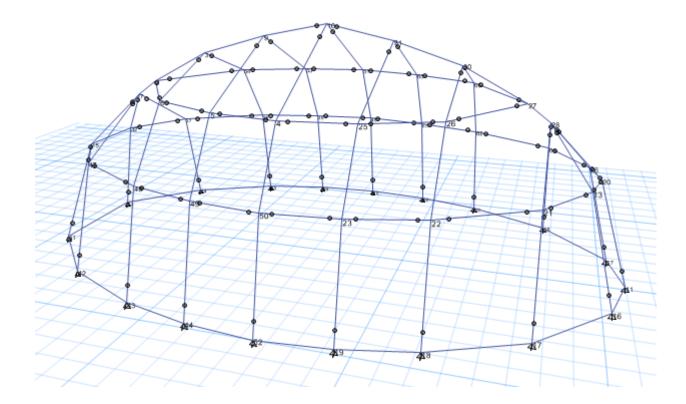
MEP

CM

CFM

Auditorium – Upper Half

E



MEP

CΜ

_CFM

Auditorium – Upper Half

E

A

Member Sizes Center: W14x61 Parallel: HSS 7x5x1/8 Horizontal: HSS 5x5x3/16 HSS 6x6x5/8 Max Deflections: X: -0.27 in (node 61) Y: -0.62 in (node 23) Z: -0.46 in (node 6)

ΛFΡ

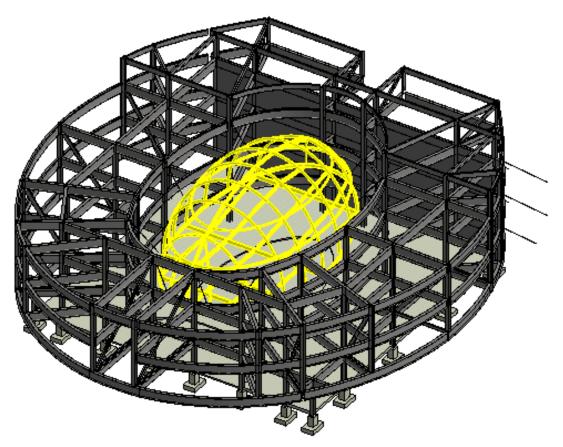
CM

Healthy Building

A

Ē

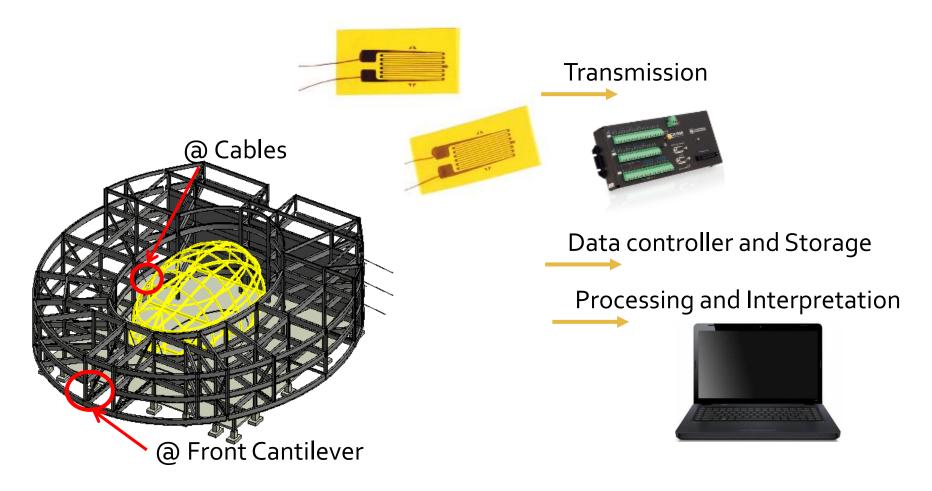
1. Mentally - Structural solutions remind people to embrace the challenges



Healthy Building

A

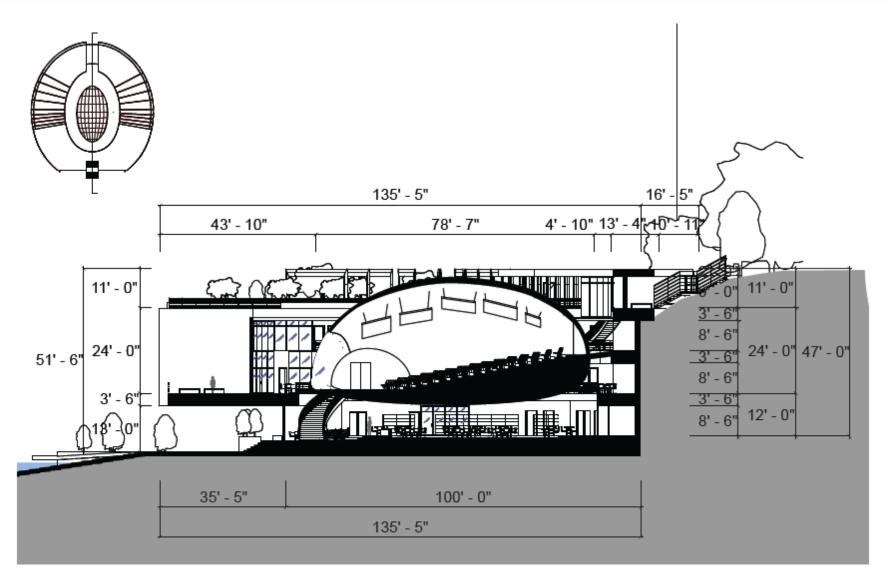
2. Physically – Structural health monitoring



Retaining Walls

E

A



MEP

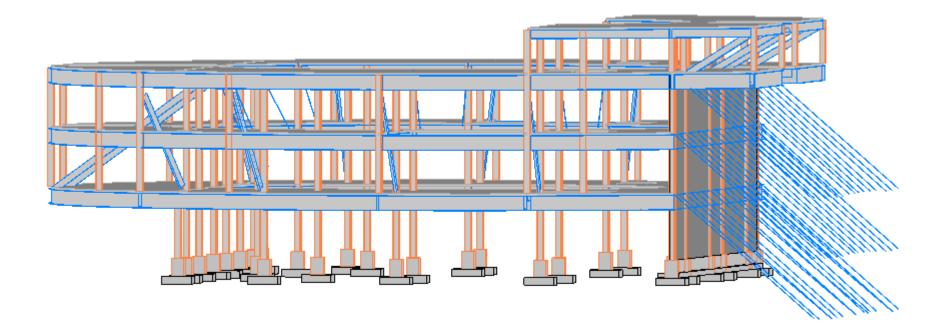
CM

I CFM

Retaining Walls

E

A



MEP

CM

LCFM



MEP

Ē

CM

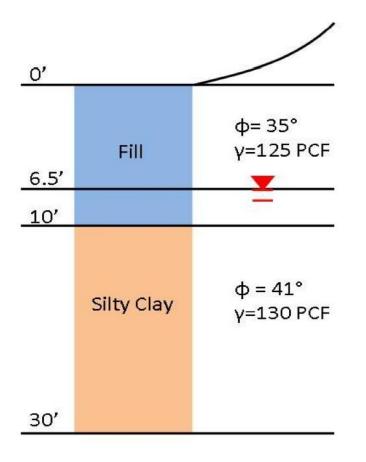
LCFM

Foundation

E

MEP

A



Bearing Capacity: 4 ksf

t +h = 3.08ft < 6.5 ft Do not touch water table

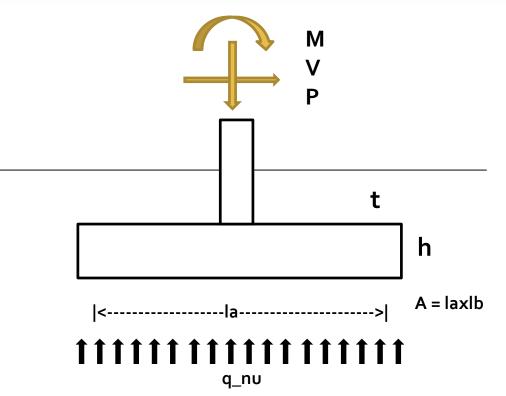
CM

_CFM

Foundation

A

E



1FP

CM

CFM

Soil Thickness: t = 16 in Footing Thickness h = 21 in Footing Width and Length: 6ft x 10ft





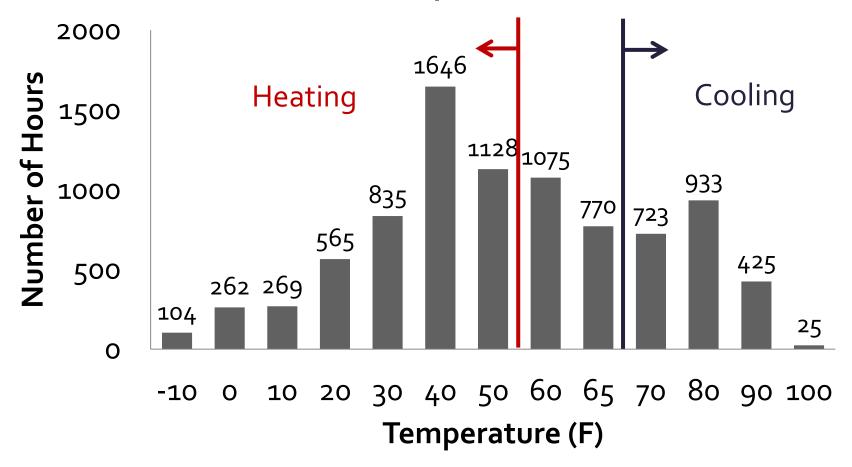
Challenges - Temperature

Distribution of Air Temperatures in Madison

ΜΕΡ

CM

CFM



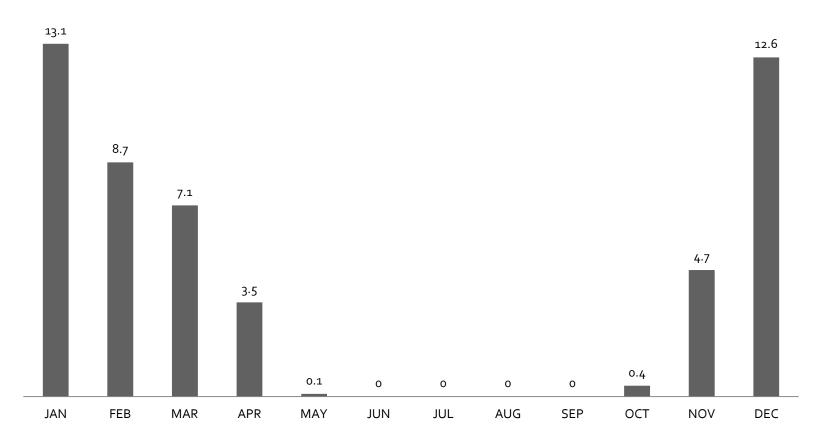
Challenges - Winter

A

Snowfall (in)

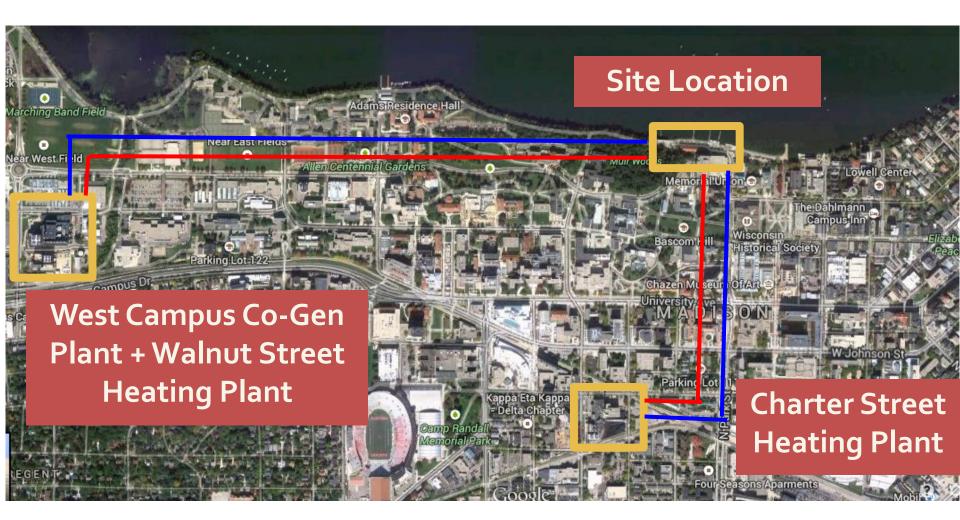
MEP

■ Snowfall (in)



Campus Energy

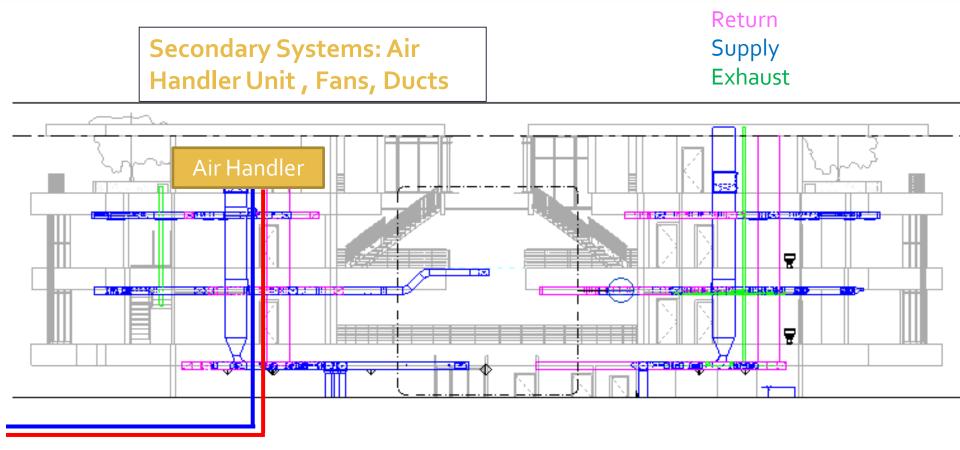
А



MEP

CEN

Building System Scope



MEP

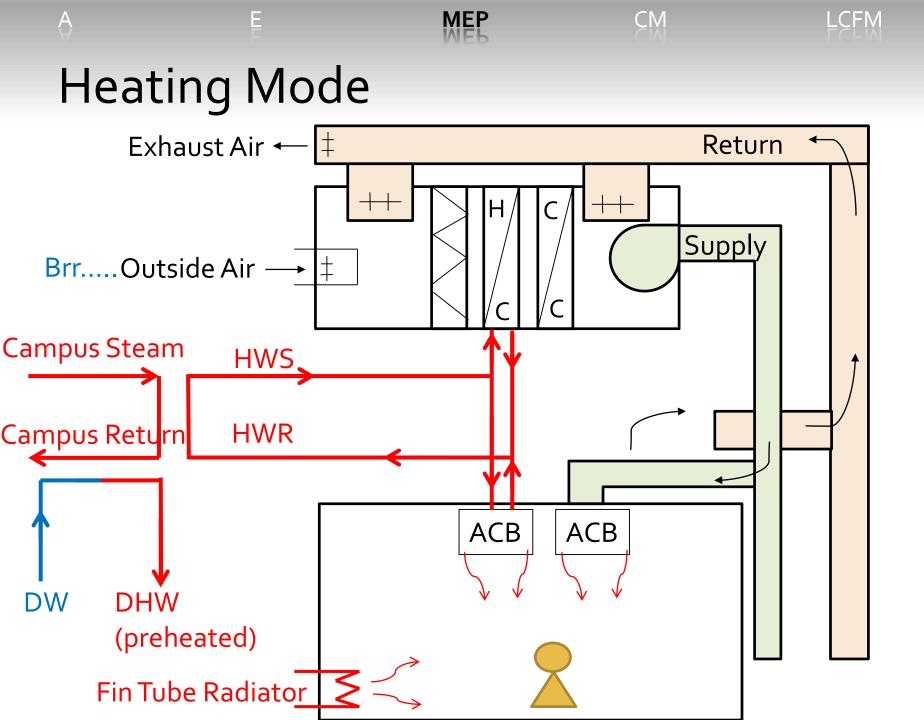
Primary System: Chilled Water, Steam

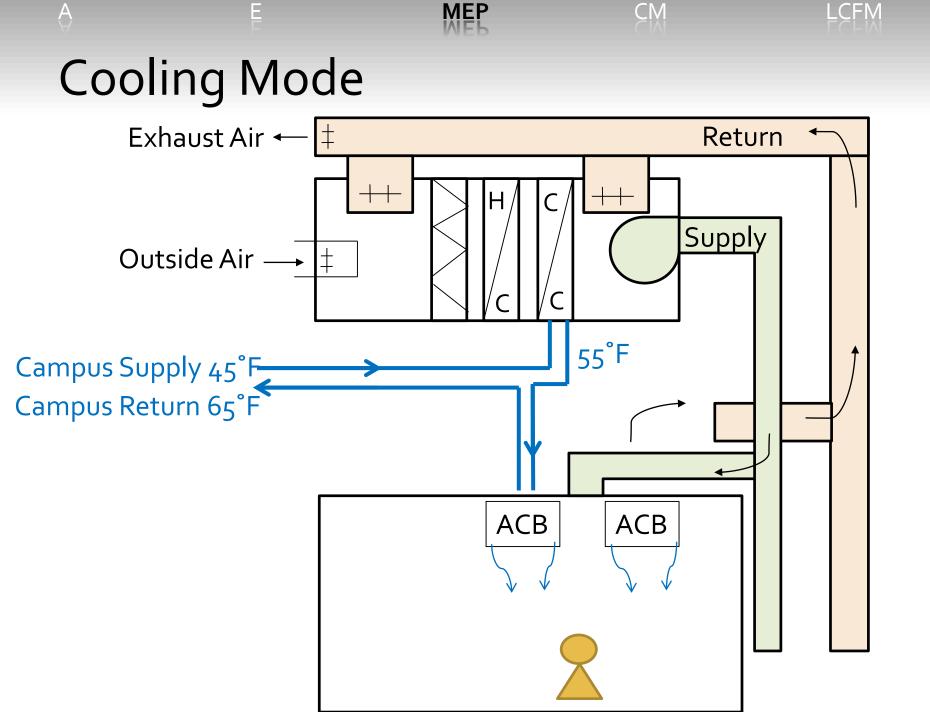
A

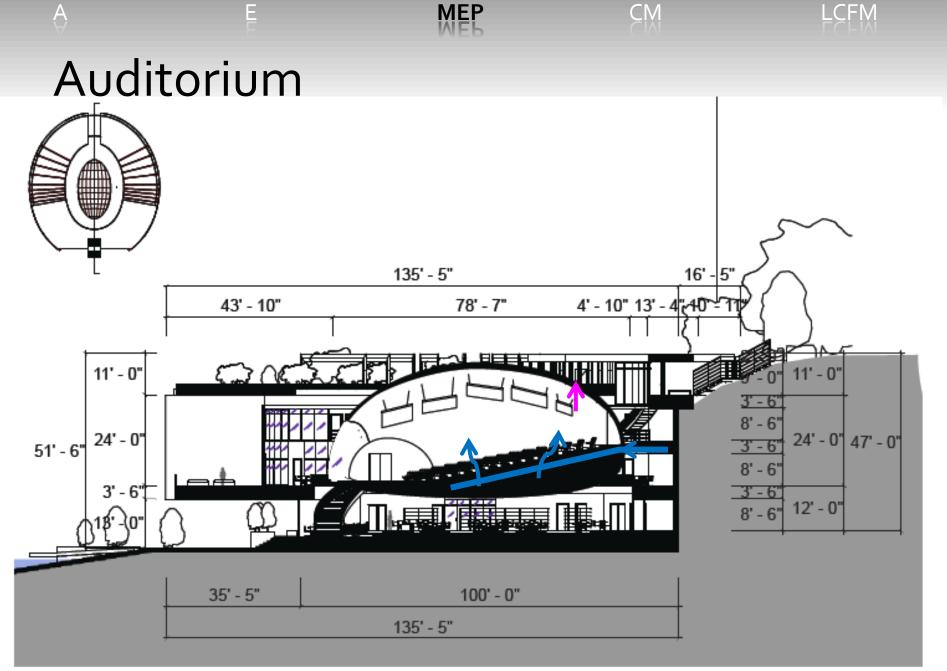
Terminal Systems: Active Chilled Beams, HW Radiators

CM

CFM

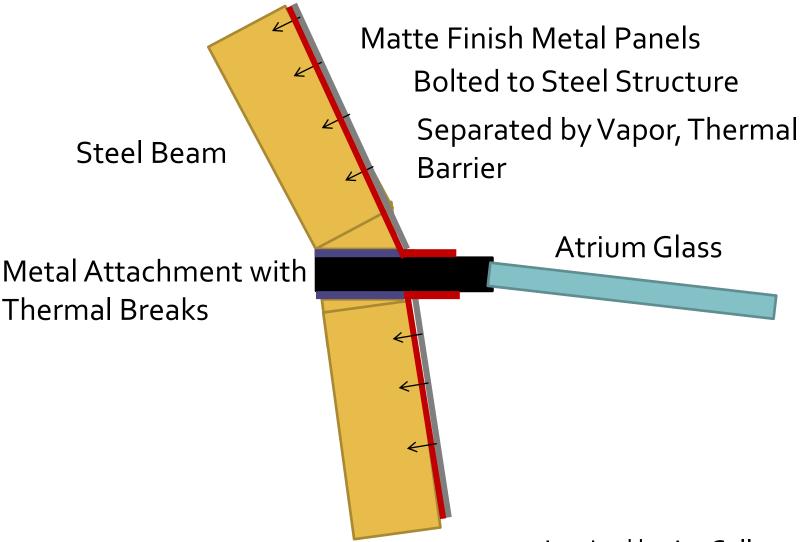






Roof Detail

A

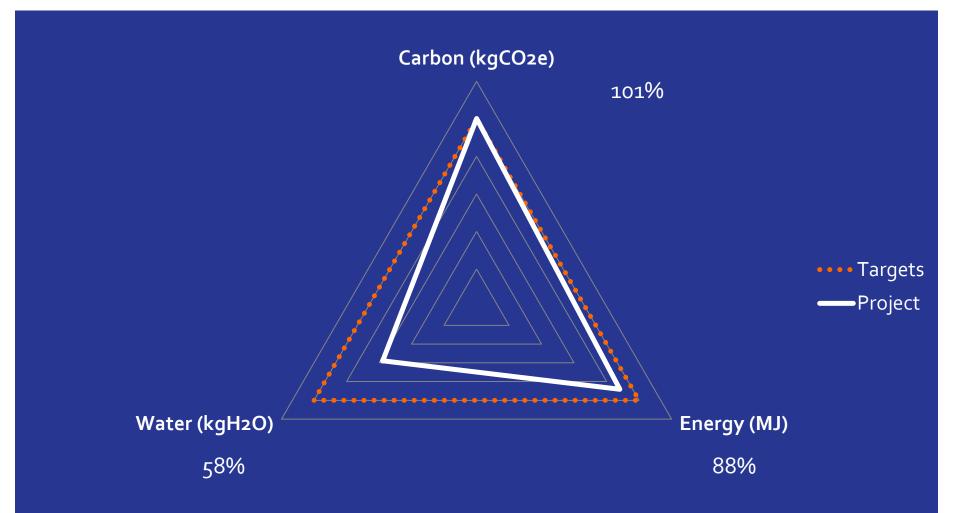


Inspired by Art Gallery of Alberta

Sustainable Target Values

E

A



MEP

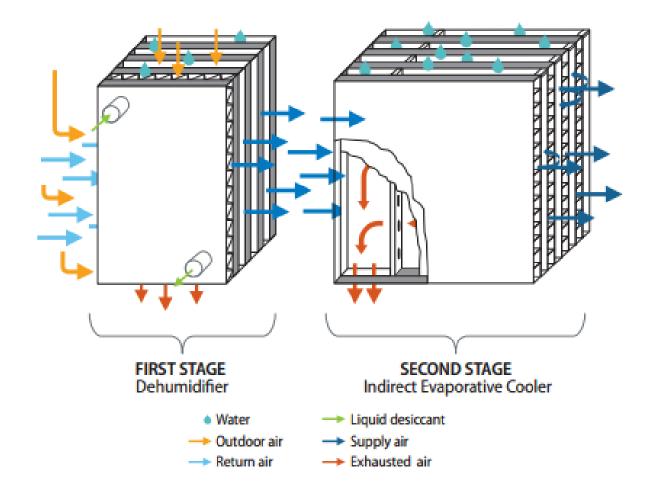
CM

CFN/

Dessicant Cooling with DEVap

E

A



MEP

CM

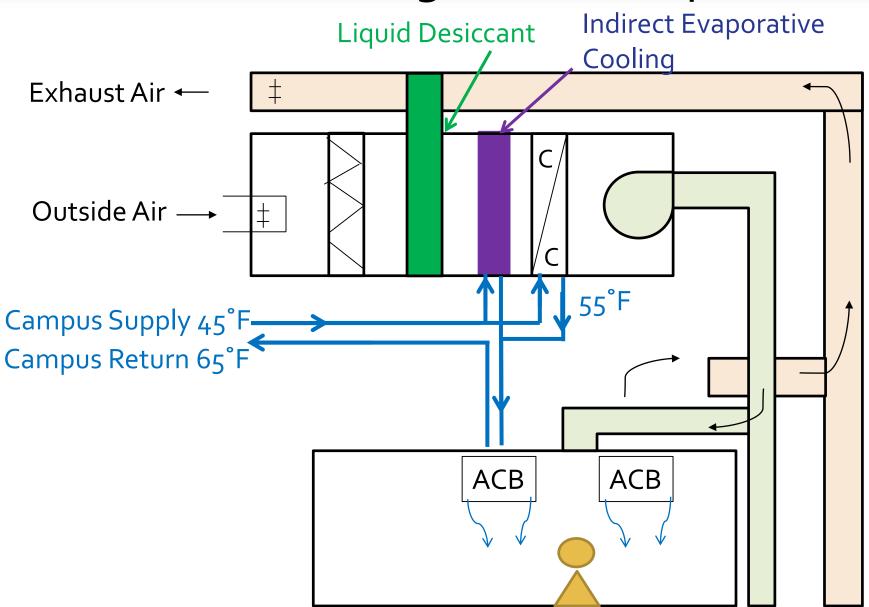
CFM

Dessicant Cooling with DEVap

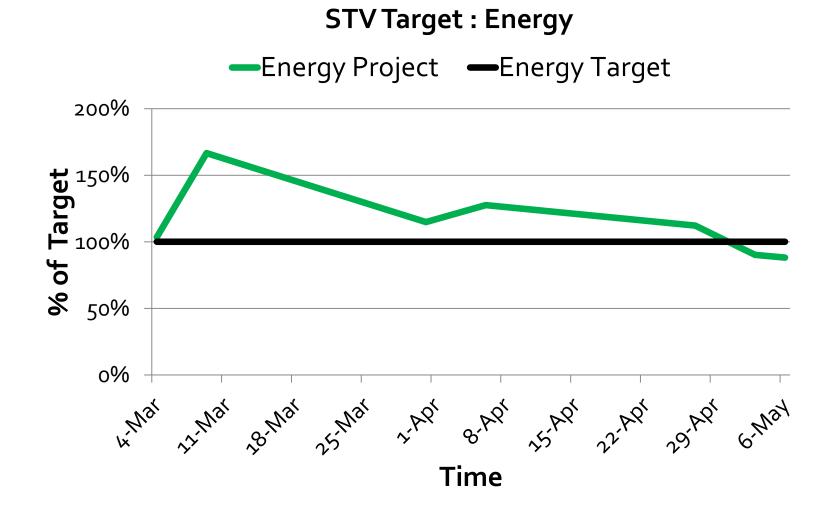
MFF

Ą

CM



Sustainable Target Values



MEP

CM

CFM

Sustainable Target Values

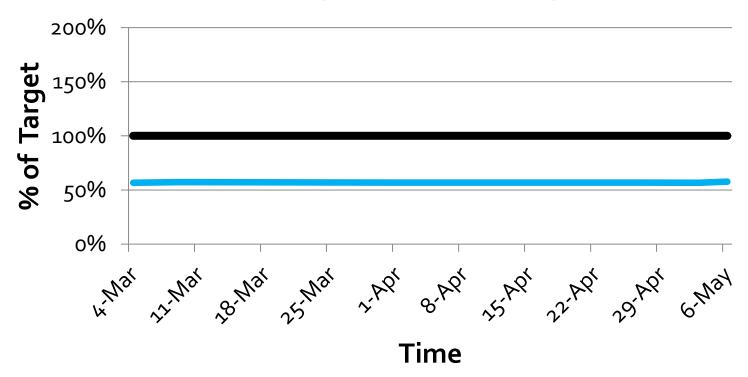


ΜΕΡ

CM

CFM


-Water Project -Water Target



Calera Cement

THE PROCESS

Ą

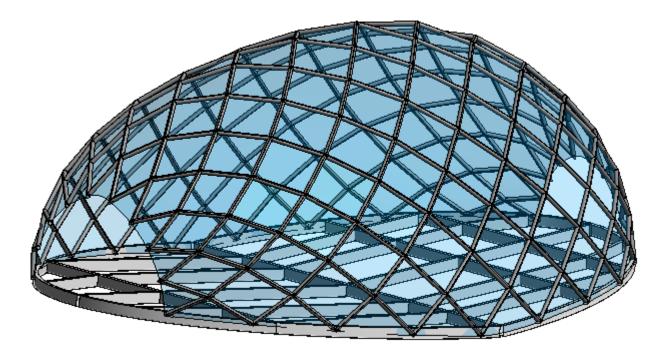


MEP

CM

I CFM

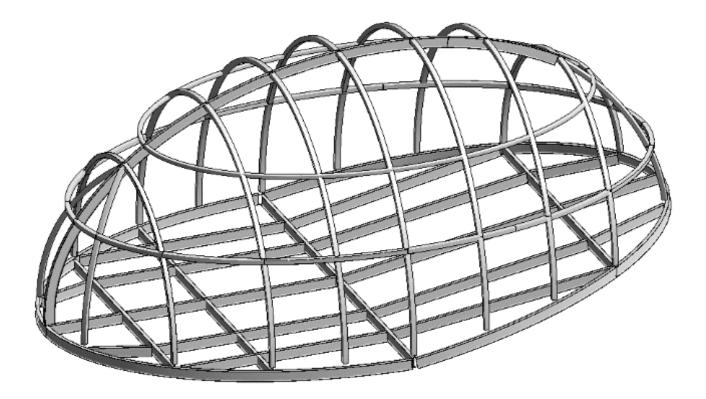
Auditorium - Before



MEP

CM

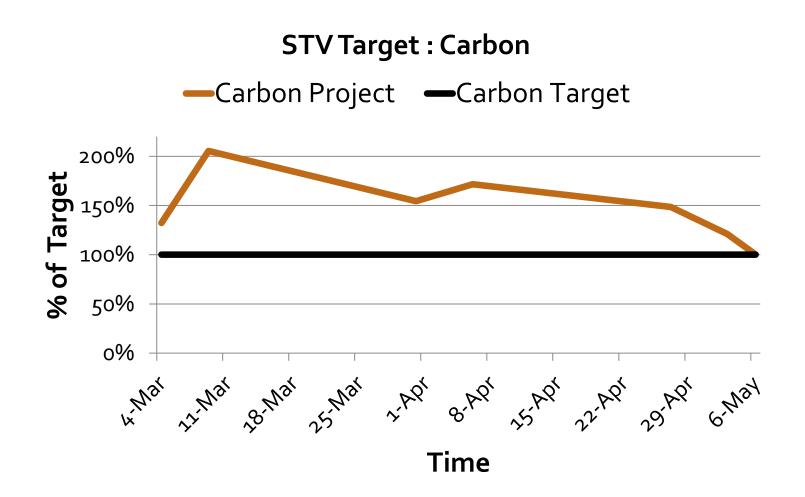
Auditorium - After



MEP

CM

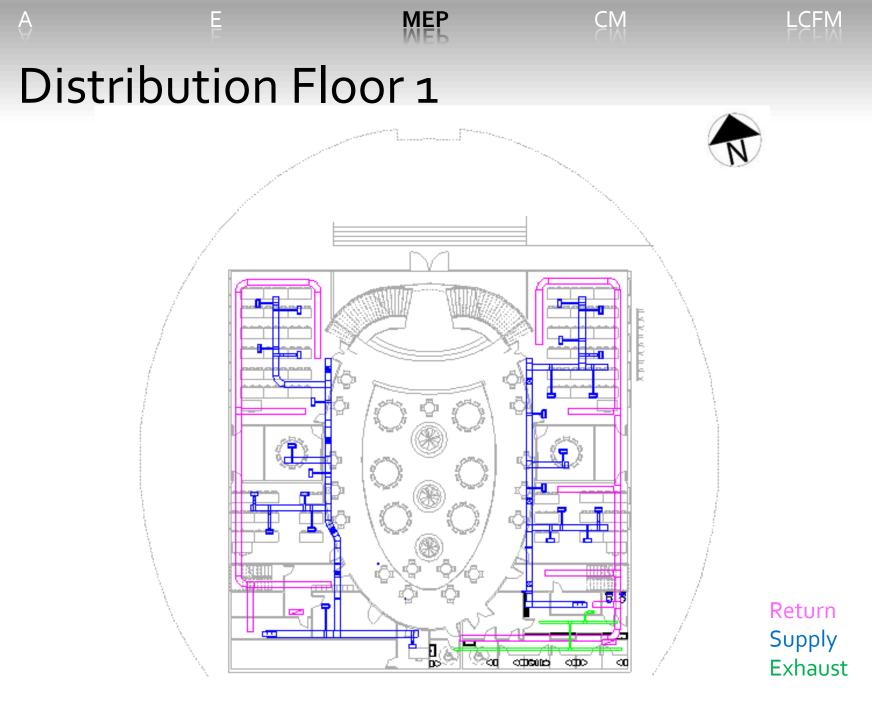
Sustainable Target Values



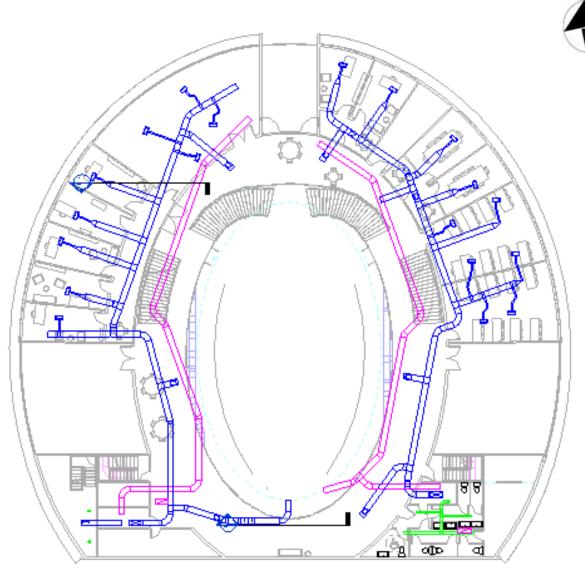
ΜΕΡ

CM

CFM



Distribution Floor 2



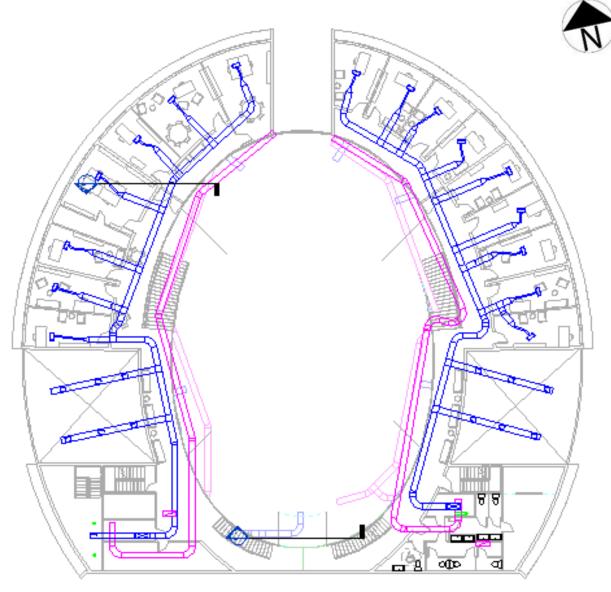
MEP

CM

Return Supply Exhaust

Distribution Floor 3

A



MEP

CΜ

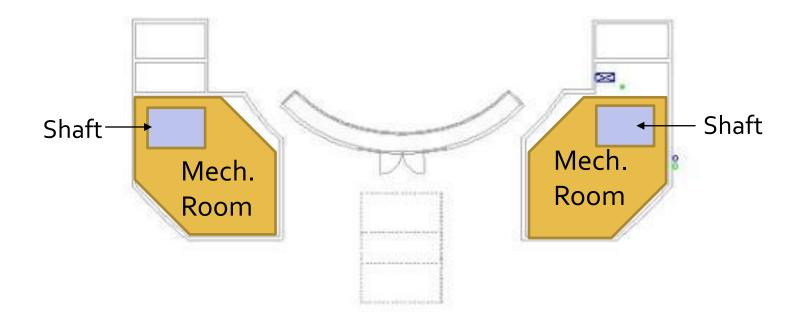
Return Supply Exhaust

Distribution Floor 4



LCFM

CM

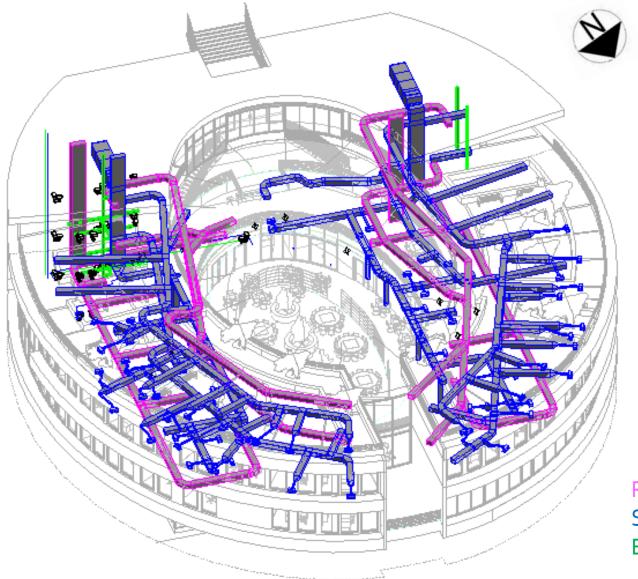


MEP

Distribution (3D)

E

A



MEP

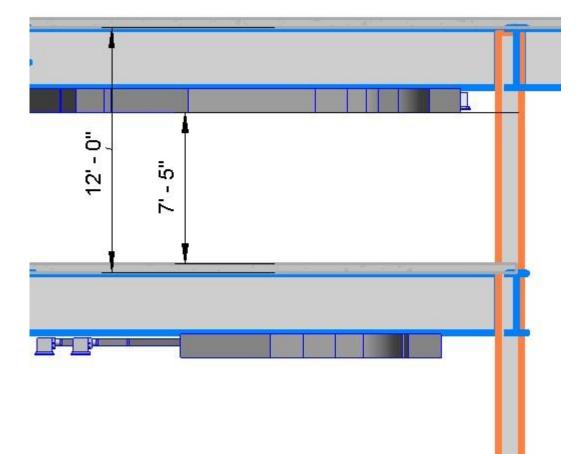
CM

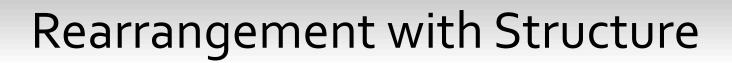
Return Supply Exhaust



MEP

CM

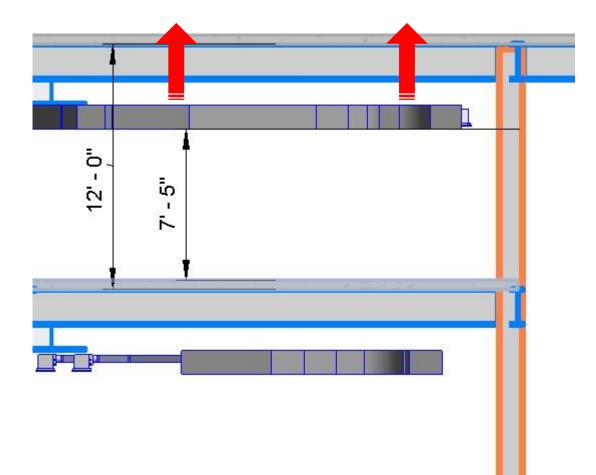




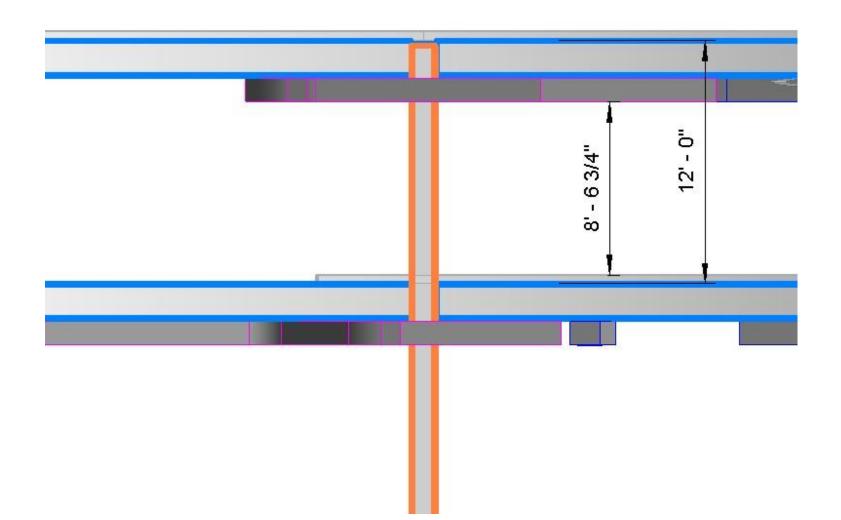
MEP

CΜ

_CFM

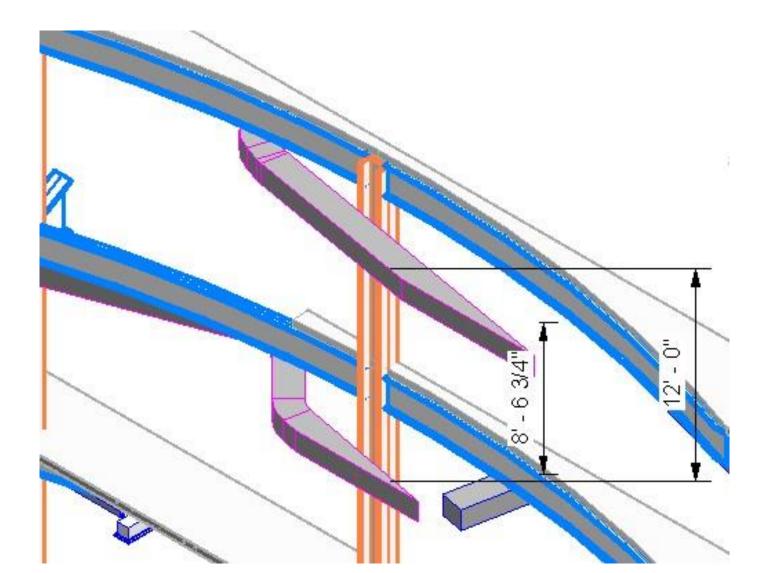






CΜ

Floor Sandwich - After



МЕР

CM



E

Å



MEP

Health Management

Building Management

CM

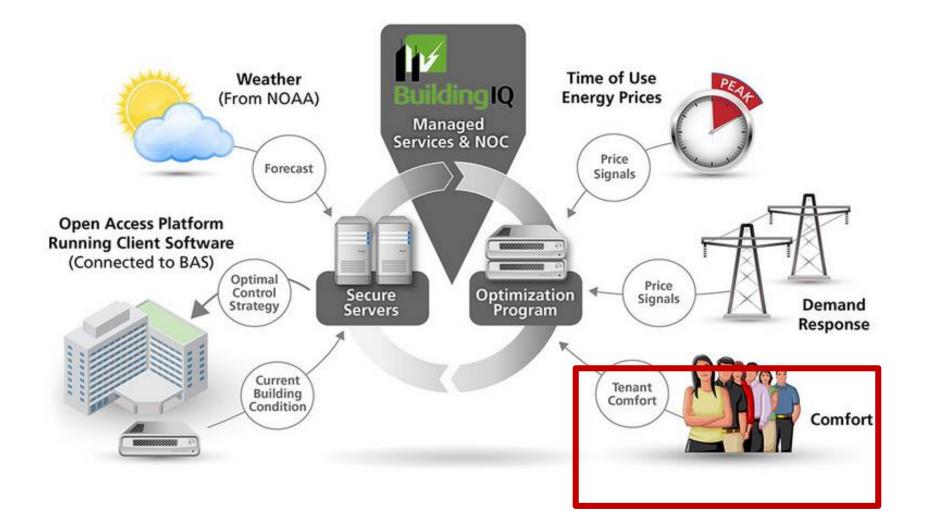
CFM



BuildingIQ

Å

E



MEP

CM

Health Monitoring

E

Ą



MEP

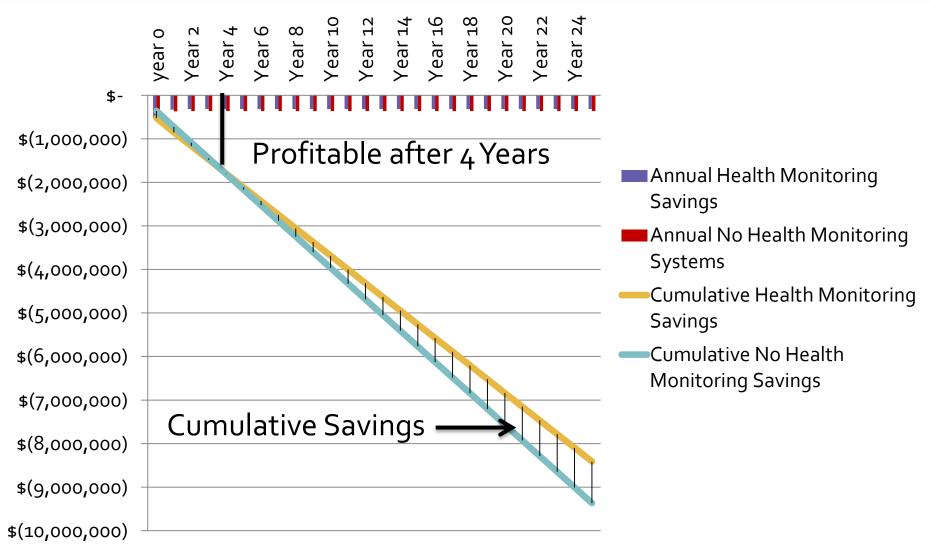
CM

CFM

Savings with Health Monitoring

ЛFF

Ą





Construction Management


MEP

CM

Lake Mendota

E

Ą



MEP

CM

I CFM

View Looking West

A



MEP

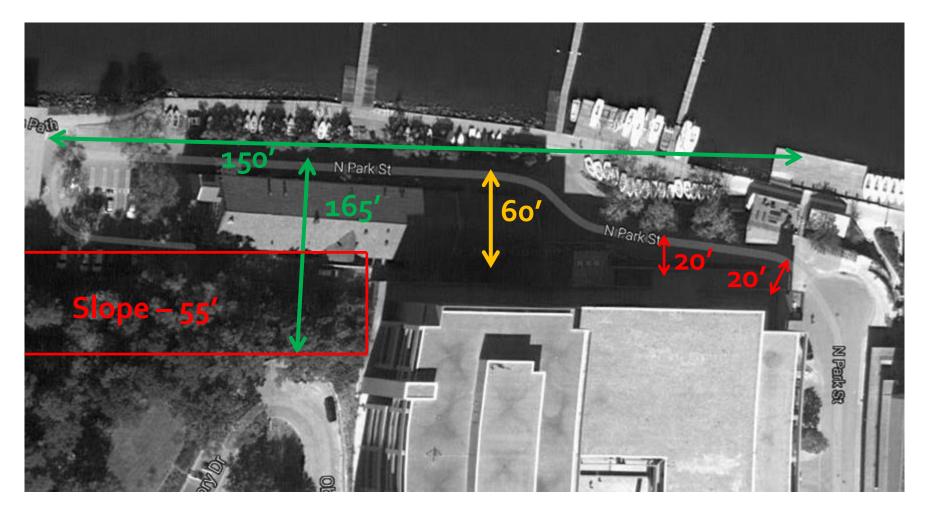
CM

_CFM

Site Access

E

A



MEP

CM

Construction Site Constraints

- Constricted/Narrow Site
- Steep Slope
- High Water Table
- Soil Conditions
- Weather Conditions






North Road and Path

Е

Ą



MEP

CM

Hill to South

E

A



MEP

CM

Site Layout - Crane

E

Category	Tower Crane	Rough Terrain Crane	All Terrain Crane	Crawler Crane
Mobilization	Yes (\$60,000)	Yes	No	Yes
Stability	Good	Good – Hydraulic Outriggers	Good – Hydraulic Outriggers	Needs level platform
Price	High (10-15k)	Low		High
Reach/Mobility	High	Medium	Medium	High-Tracks
Space Needed	Low	High	High	Medium

ИFР

Terex CTL 140 8.8 Ton

Ą





CM

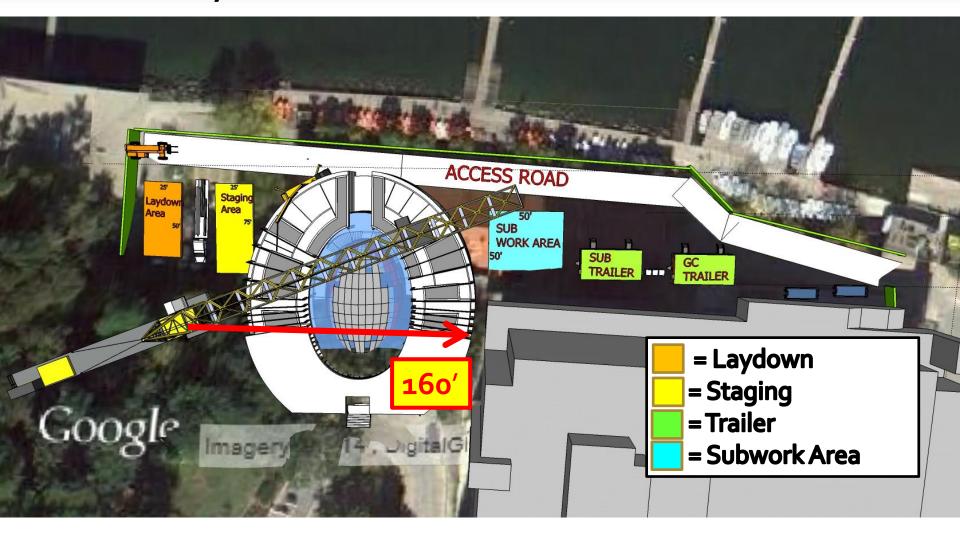
Liebherr LTM 1030 35 ton

CFM

Site Layout - Initial

E

A

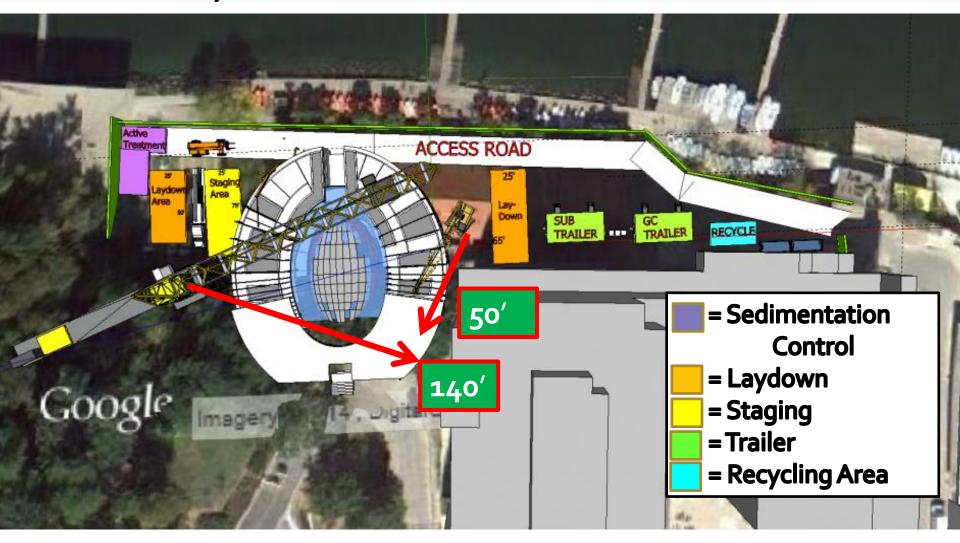


MEP

CM

Site Layout - Final

A



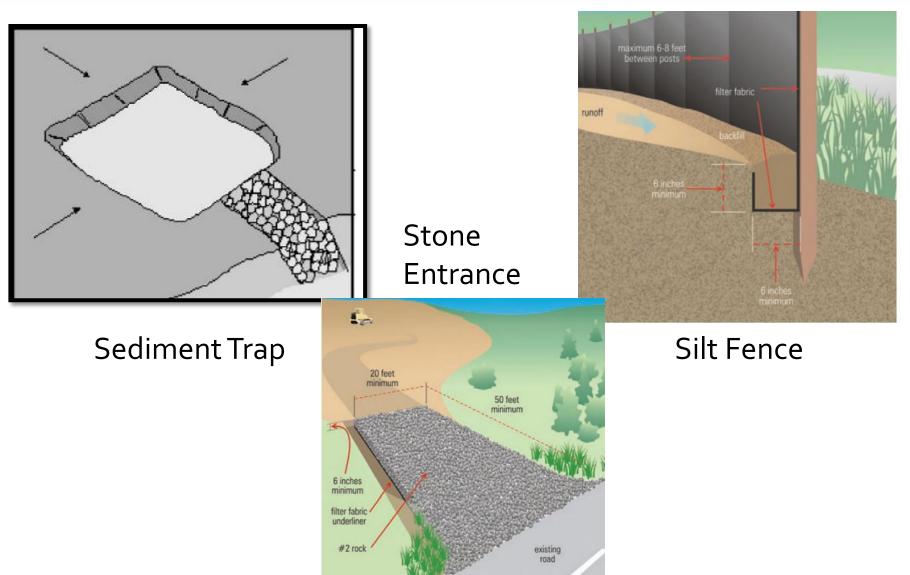
MEP

CM

Site Health - Typical

Е

A



ИFР

CM

CFM

Site Health – Active Treatment System

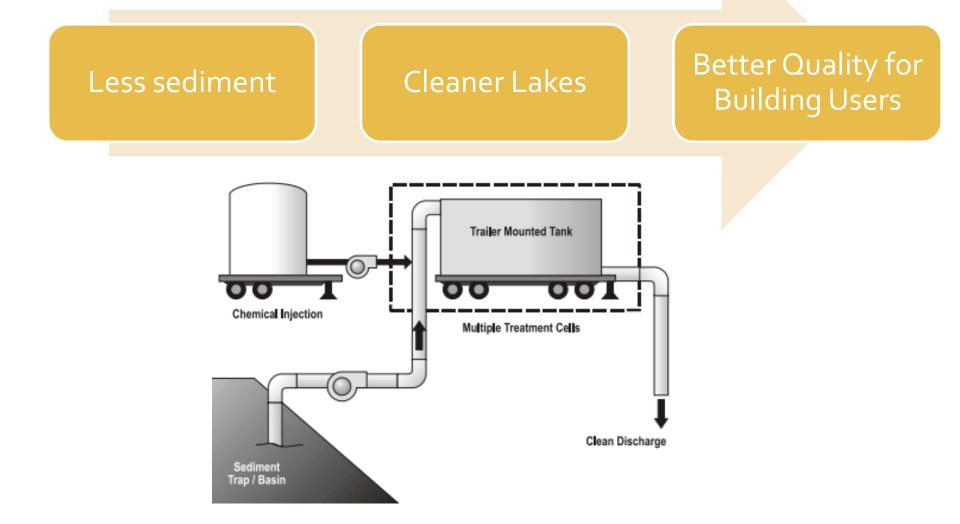
MEP

A

E

CM

CFN



Site Health – Bike Path

•To remain open during construction

A

- •Safety barrier at path
- •Minimize construction interference




ſМ



Instructional Labs

E

A



ИFР

CM

CFM

Schedule Instructional Labs

ED

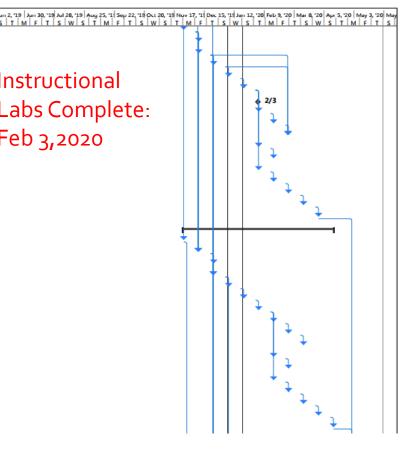
D	Task Mode	Task Name	Duration	Start	Finish	Predecessors	, '19 Jun W S
101		Wall layout and Top track install	10 days	Mon 11/25/19	Fri 12/6/19	100	
102	-3	Frame walls/door frames	10 days	Mon 12/9/19	Fri 12/20/19	101	
103		Above ceiling MEPF rough-in	10 days	Mon 12/9/19	Fri 12/20/19	101	
104		In wall MEPF-Tough-in	10 days	Mon 12/23/19	Fri 1/3/20	103	
105		Drywall/Tape/Finish	10 days	Mon 1/6/20	Fri 1/17/20	104	
106		Prime and Paint first coat	10 days	Mon 1/20/20	Fri 1/31/20	105	<u> </u>
107	III 🔫	Instructural Labs Complete	0 days	Mon 2/3/20	Mon 2/3/20		
108	-5	Ceiling Grid	10 days	Mon 2/3/20	Fri 2/14/20	106	— L
109		Lights	10 days	Mon 2/17/20	Fri 2/28/20	108	
110		Grilles/Ductwork connections	10 days	Mon 3/2/20	Fri 3/13/20	109,103,104	- F
111	-5	Casework	10 days	Mon 2/3/20	Fri 2/14/20	106	
112		Flooring	10 days	Mon 2/17/20	Fri 2/28/20	111	
113		Paint Final Coat/Base	10 days	Mon 2/3/20	Fri 2/14/20	106	
114		Accessories	10 days	Mon 2/17/20	Fri 2/28/20	113	
115		Doors/Hardware	10 days	Mon 3/2/20	Fri 3/13/20	114	
116		Drop Ceiling Tile	10 days	Mon 3/16/20	Fri 3/27/20	115	
117		Final Clean	1 day	Mon 3/30/20	Mon 3/30/20	116	
118		2nd Floor	101 days	Mon 11/25/19	Mon 4/13/20		
119		Install curved stairs	1 day	Mon 11/25/19	Mon 11/25/19	100	
120		Wall layout and Top track install	10 days	Mon 12/9/19	Fri 12/20/19	101,82	
121		Frame walls/door frames	10 days	Mon 12/23/19	Fri 1/3/20	120	
122		Above ceiling MEPF rough-in	10 days	Mon 12/23/19	Fri 1/3/20	103,82	
123		In wall MEPF-Tough-in	10 days	Mon 1/6/20	Fri 1/17/20	122	
124		Drywall/Tape/Finish	10 days	Mon 1/20/20	Fri 1/31/20	123	
125		Prime and Paint first coat	10 days	Mon 2/3/20	Fri 2/14/20	124	
126		Ceiling Grid	10 days	Mon 2/17/20	Fri 2/28/20	125	
127		Lights	10 days	Mon 3/2/20	Fri 3/13/20	126	
128		Grilles/Ductwork connections	10 days	Mon 3/16/20	Fri 3/27/20	127	
129		Casework	10 days	Mon 2/17/20	Fri 2/28/20	125	
130		Flooring	10 days	Mon 3/2/20	Fri 3/13/20	129	
131		Paint Final Coat/Base	10 days	Mon 2/17/20	Fri 2/28/20	125	
132		Accessories	10 days	Mon 3/2/20	Fri 3/13/20	131	
133		Doors/Hardware	10 days	Mon 3/16/20	Fri 3/27/20	132	
134		Drop Ceiling Tile	10 days	Mon 3/30/20	Fri 4/10/20	133	
135		Final Clean	1 day	Mon 4/13/20	Mon 4/13/20	134	

E

A



CM



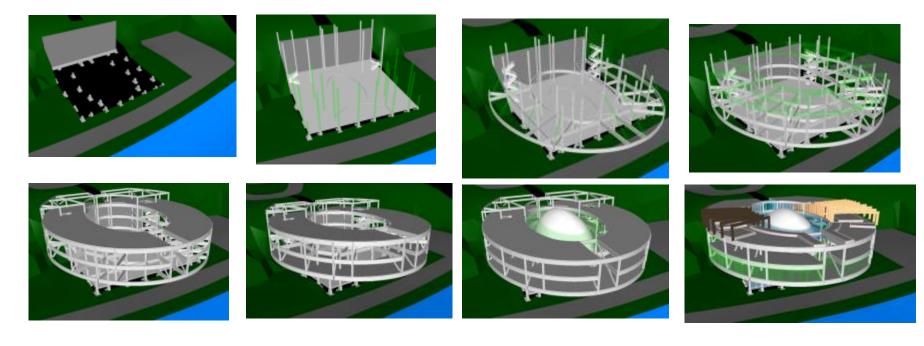
Schedule Summary

D	A	Task Mod	e Task Name	Duration	Start	Finish	Predecessors	, '19 Jun 2, '19 Jun 30, '19 Jul 28, '19 Aug 25, '1∮ Sep 22, '1∮ Oct 20, '19 Nov 17, '1∮ Dec 15, '19 Jan 12, '20 Feb 9, '20 Mar 8, '20 Apr 5, '20 M W S T M F T S W S T M F T S W S T M F T S W S T M F T S W S T M F T S W S T M
1			Atlantic building	260 days	Mon 6/3/19	Fri 5/29/20		
2	-		Construction	260 days	Mon 6/3/19	Fri 5/29/20		
3			Mobilization	8 days	Mon 6/3/19	Wed 6/12/19		
7	-		Sitework and Site Utilities	35 days	Thu 6/13/19	Wed 7/31/19	1	Site Work and Substructure 7/2
13	-	-3	Substructure	30 days	Thu 6/20/19	Wed 7/31/19		
18		-4	Structure	65 days	Thu 8/1/19	Wed 10/30/19	-	
19		-4	Shaft Walls	12 days	Tue 8/13/19	Wed 8/28/19		
20			1st Floor	4 days	Tue 8/13/19	Fri 8/16/19		Structure
23	1		2nd floor	3 days	Fri 8/16/19	Tue 8/20/19		П
26			3rd Floor	4 days	Tue 8/20/19	Fri 8/23/19		Complete 10/30
29		-,	4th Floor	6 days	Wed 8/21/19	Wed 8/28/19		
32		-4	Steel Structure	62 days	Thu 8/1/19	Fri 10/25/19		
33		-4	1st Floor	20 days	Thu 8/1/19	Wed 8/28/19		
38		-4	2nd floor	26 days	Thu 8/29/19	Thu 10/3/19		
45		-4	3rd Floor	16 days	Thu 9/19/19	Thu 10/10/19		
50			4th Floor/Lower Roof	14 days	Thu 9/26/19	Tue 10/15/19		н
55			Auditorium	17 days	Thu 10/3/19	Fri 10/25/19		
60		-4	Upper Roof	9 days	Thu 10/3/19	Tue 10/15/19		P Ruilding
65		-4	Concrete Pours	60 days	Thu 8/8/19	Wed 10/30/19		Building
74		-4	Exterior Skin	28 days	Tue 10/15/19	Thu 11/21/19		
75		-5	Level 1	15 days	Tue 10/15/19	Mon 11/4/19		Enclosed 11/21
79		-4	Level 2	15 days	Mon 10/28/19	Fri 11/15/19		
83		-4	Level 3	15 days	Fri 11/1/19	Thu 11/21/19		
88			Level 4	24 days	Thu 10/17/19	Tue 11/19/19		
97		-4	Fit-out Interiors	115 days	Fri 11/22/19	Thu 4/30/20		
98		-4	Elevator	30 days	Mon 2/3/20	Fri 3/13/20		
99			1st Floor	92 days	Fri 11/22/19	Mon 3/30/20		
118			2nd Floor	101 days	Mon 11/25/19	Mon 4/13/20		
136			3rd Floor	110 days	Tue 11/26/19	Mon 4/27/20		
154		-\$	4th Floor	84 days	Mon 1/6/20	Thu 4/30/20		
171			Start Up/Close Out	21 days	Fri 5/1/20	Fri 5/29/20		F F

MEP


CM

Sequencing



MEP

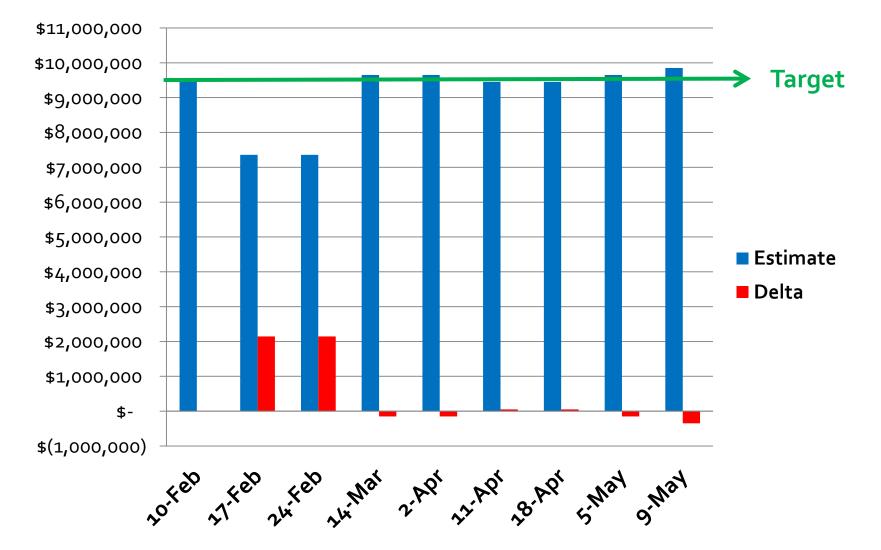
CM



Target Value Design - Evolution

MEP

E



CM

A

TVD Evolution

Daliability	of Catimata
Reliability	of Estimate

CM

MEP

DATE	EVENT	ESTIMATE		DELTA	
10-Feb	Target Value Set	\$	9,500,000	\$-	
17-Feb	RS means SF estimate	\$	7,355,500	\$ 2,144,500	
24-Feb		\$	7,355,500	\$ 2,144,500	
14-Mar	Winter Presentation	\$	9,650,000	\$ (150,000)	
2-Apr		\$	9,650,000	\$ (150,000)	
11-Apr	Floor plan update	\$	9,450,000	\$ 50,000	
18-Apr		\$	9,450,000	\$ 50,000	
2-May	Final Modeling/ Auditorium Structure finalized	\$	9,650,000	\$ (150,000)	
9-May	Final Presentation	\$	9,850,000	\$ (350,000)	

Low

LCFM

Medium



Initial Cost Estimate - Winter

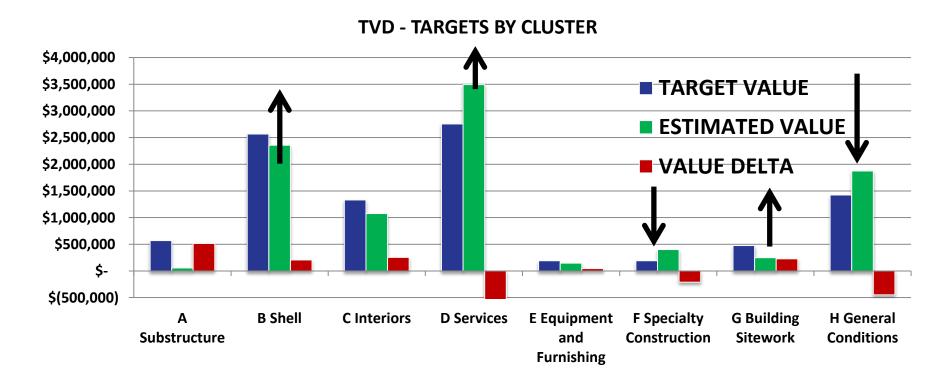
E

A

Total: \$ 9, 650,000

(FN)

CM



ИFР

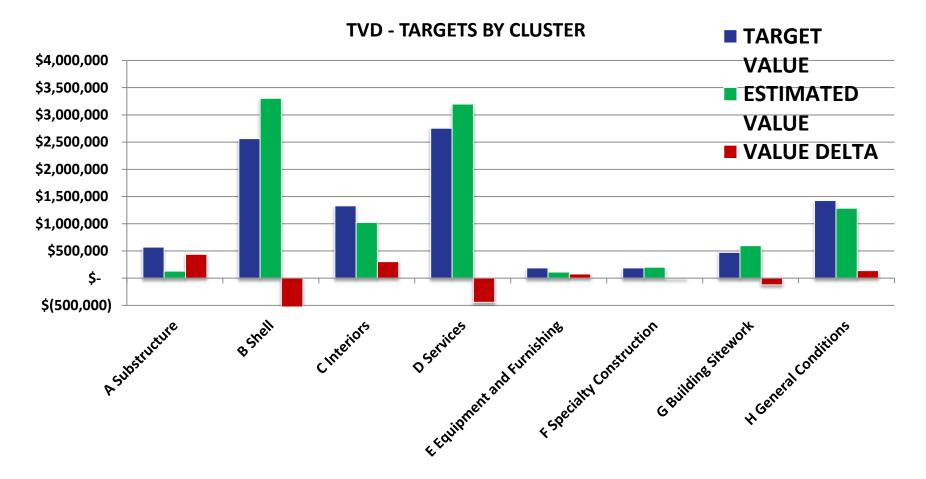
Final Cost Estimate

A



LCFM

CM



MEP

TVD Summary Table

ESTIMATE AND TARGET VALUE - SUMMARY

MEP

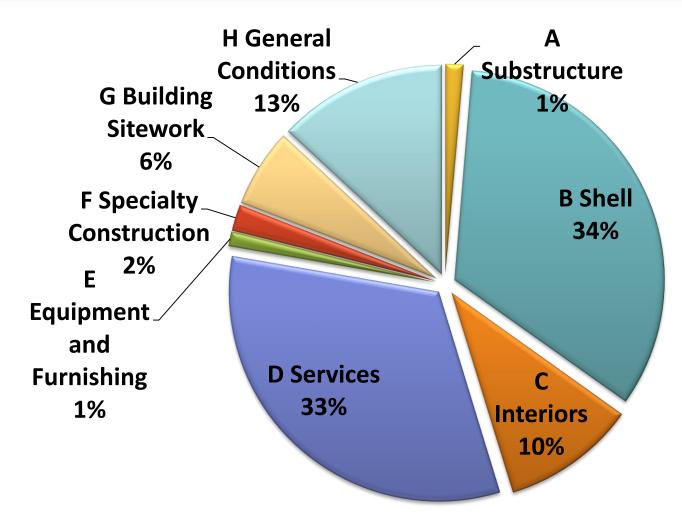
CM

	EST	MATED VALUE	ТА	RGET VALUE	VA	LUE DELTA
TOTAL	\$	9,850,000	\$	9,500,000	\$	(350,000)
A Substructure	\$	131,000	\$	570,000	\$	439,000
B Shell	\$	3,305,000	\$	2,565,000	\$	(740,000)
C Interiors	\$	1,026,000	\$	1,330,000	\$	304,000
D Services	\$	3,199,000	\$	2,755,000	\$	(444,000)
E Equipment and Furnishing	\$	112,000	\$	190,000	\$	78,000
F Specialty Construction	\$	200,000	\$	190,000	\$	(10,000)
G Building Sitework	\$	599,000	\$	475,000	\$	(124,000)
H General Conditions	\$	1,286,000	\$	1,425,000	\$	139,000

TVD Cluster Breakout

E

A



ЛЕР

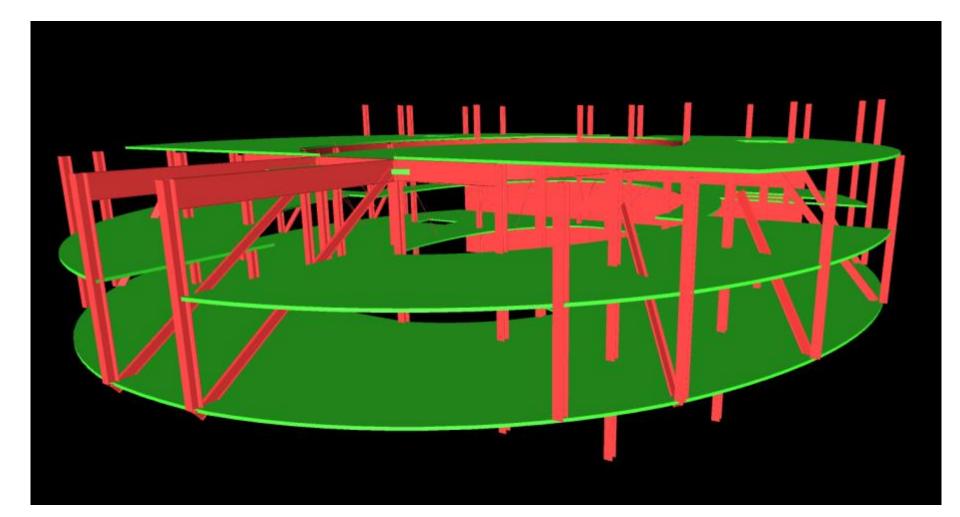
CM

CFN/

Structure Frame Vs Floors

E

A



ИFР

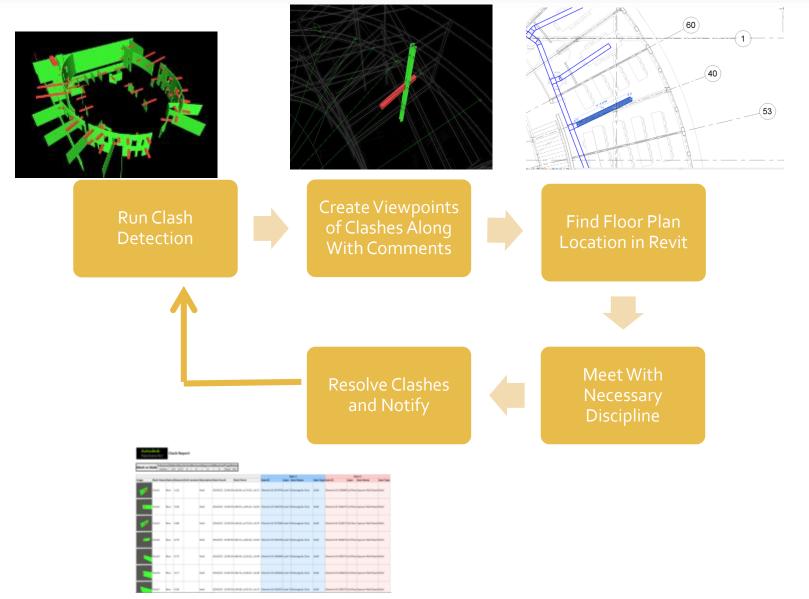
CM

CFN

Clash Resolution Process

E

A



MEP

CM

Clash Summary Table

Initial Clash Summary

A

Name	Status	Clashes	New	Active	Reviewed	Approved	Resolved
MEP vs Steel structure	Done	7	7	0	0	0	0
Mech vs Doors	Done	5	5	0	0	0	0
Mech vs Floors/Roof	Done	19	19	0	0	0	0
Mech vs Stairs and railings	Done	6	6	0	0	0	0
Mech vs Walls	Done	162	162	0	0	0	0
Mech vs auditorium	Done	17	17	0	0	0	0
Struct vs windows	Done	3	3	0	0	0	0
Structure vs Doors	Done	5	5	0	0	0	0
Structure vs Floors/Roof	Done	144	144	0	0	0	0
Structure vs stairs and rails	Done	199	199	0	0	0	0
Structure vs walls	Done	614	614	0	0	0	0
Structure vs aud	Done	18	18	0	0	0	0
Roof arch vs walls/floors	Done	35	35	0	0	0	0

CM

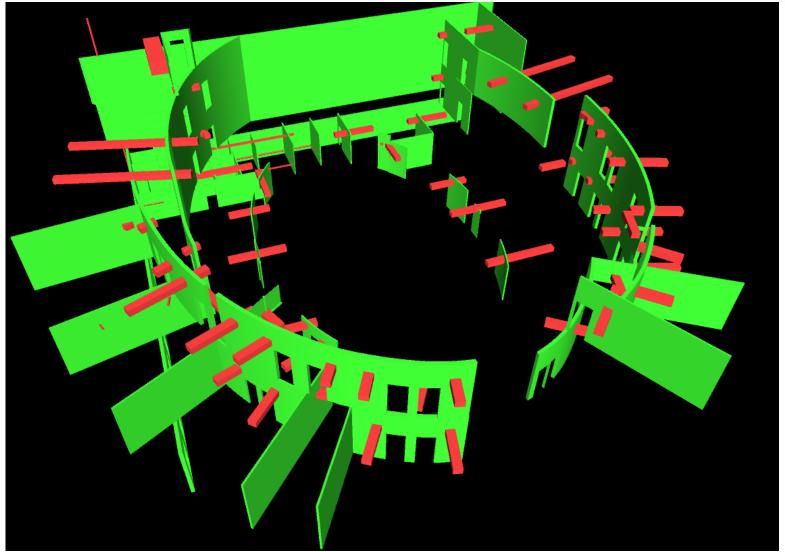
CFM

Final Clash Summary

	Arch	Structural	Mech
Arch	-	958	171
Structural	-	0	0
MEP	-	-	0

MEP

MEP vs Walls



MEP

CM

Building Construction Challenges

How to build auditorium?

A

Sequence and material



CM

How to build cantilever?

Sequence and safety



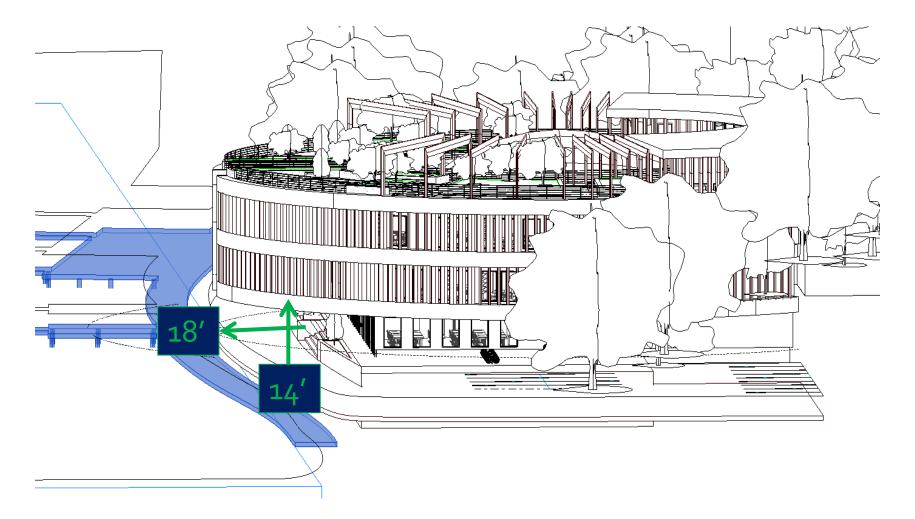
Cantilever Construction/Positioning

ИFР

A

CM

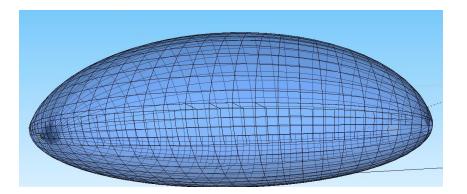
CEN



Auditorium Construction

Winter Quarter Auditorium = Curved ellipsoid shape

A



Spring Quarter Prefab Double Curvature Metal Panels

CM







Life Excle Einancial Management

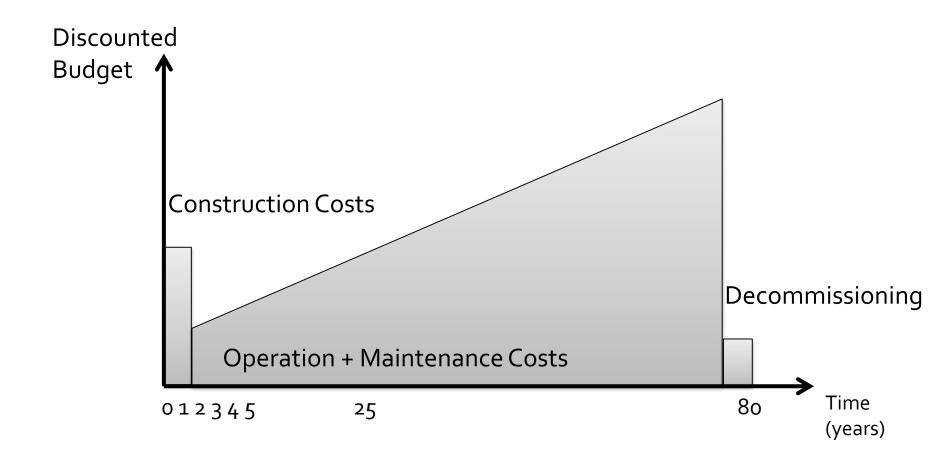
MEP

CM

Life Cycle Costs - Generic

Е

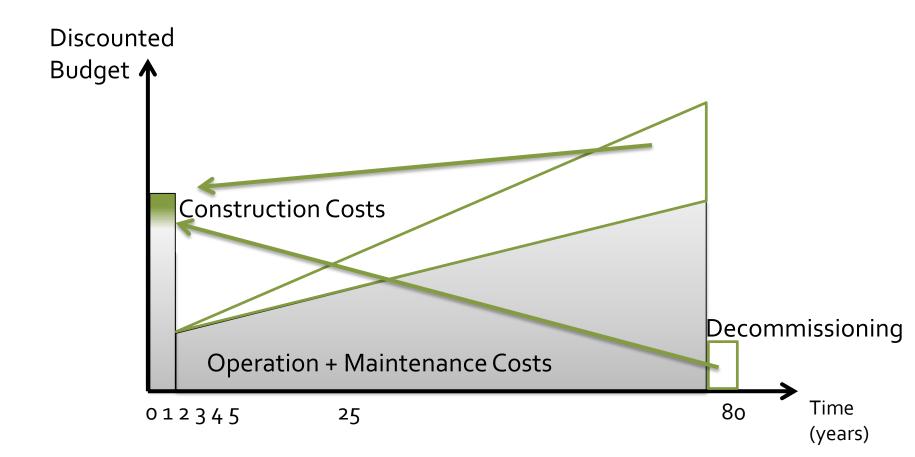
A



ΛFΡ

Life Cycle Cost - Challenge

A

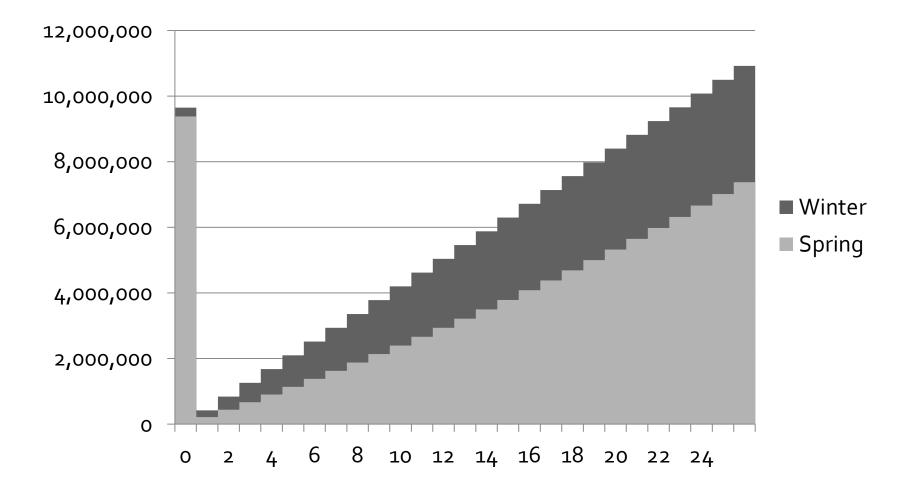


MEP

CM

I CFM

Life Cycle Cost - Results



MEP

CM

The Results



MEP

CM

Sections Compared

A

Spring Winter 2' - 0" 10' - 0" 2' - 0" 8' - 0" 2' - 0" 52' - 0" 8' - 0" 2' 0" 8' - 0" -2' - 0" 8' - 0"

MEP

CM

Embrace

E

A



MEP

CΜ

Life Cycle Cost – Contract Period

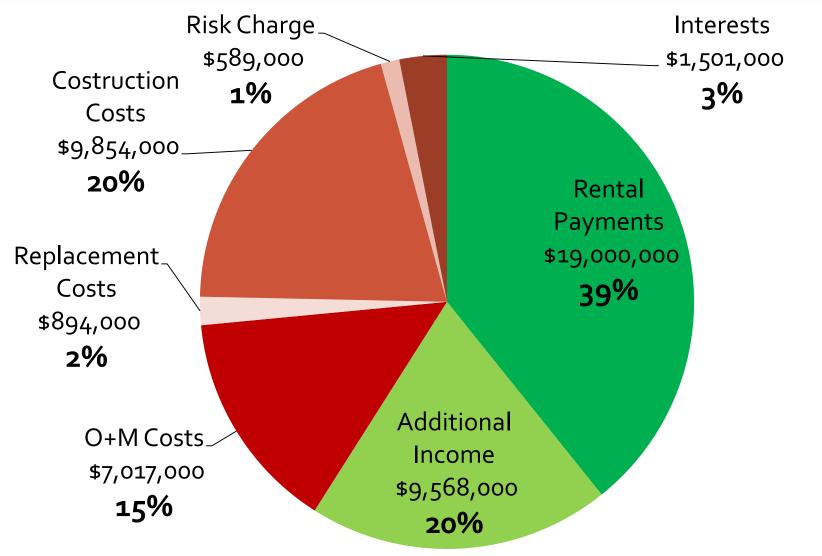
E

ЛFР

CM

CFM

A

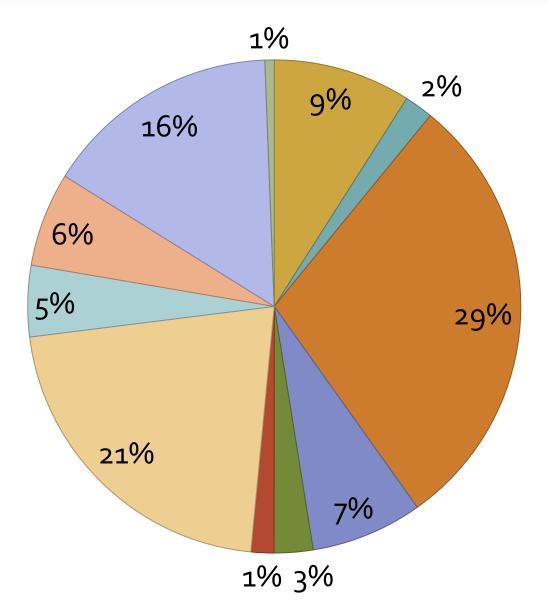


Operation+Maintenance Cost

1FP

E

A



Public duties

Insurance

CM

Maintenance

Electricity

Heating; Cooling

Water

Cleaning

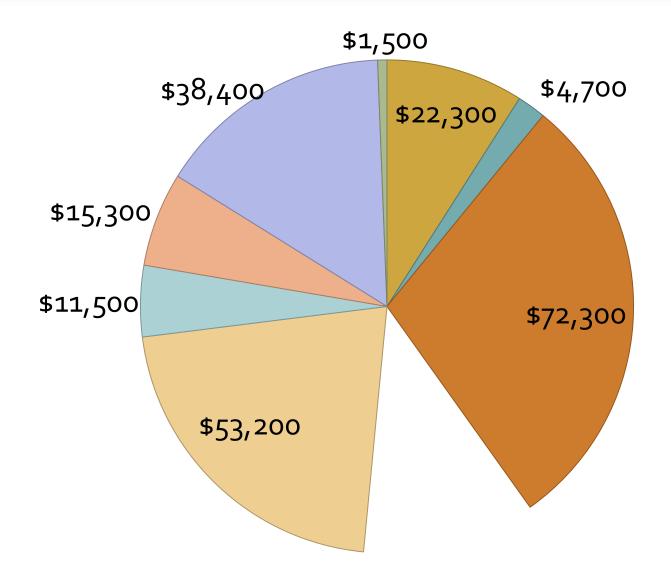
Security

Management

Janitor

Others

Covered by Annual Rent



MEP

CM

I CFM

Cost Transfer

E

A



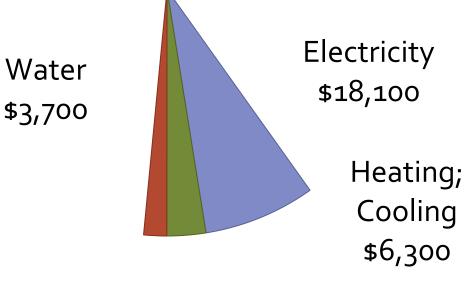
Dynamic Facade System



CM

ЛFР

Grants for Student Research





Adding Value

E

A



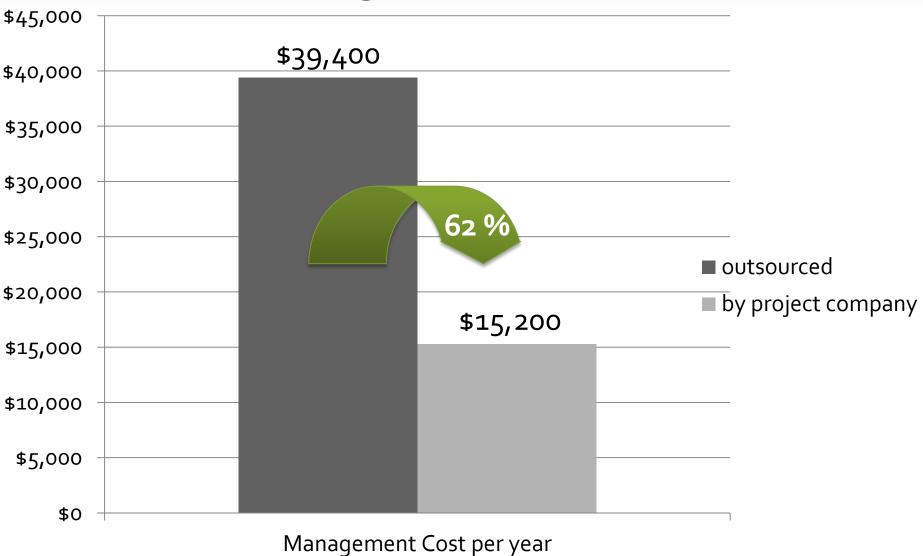
MEP

CM

Example Management Cost

E

A




ИFР

CM

Maintaining a Healthy Building

Е

A



Investment in Maintenance + Late Replacement = Value for Money

LEED Certification

Overview

A



Risk



MEP

ζM

Major Risks

A

E

Construction Phase:

Risk on Deviant Construction Costs in 2020

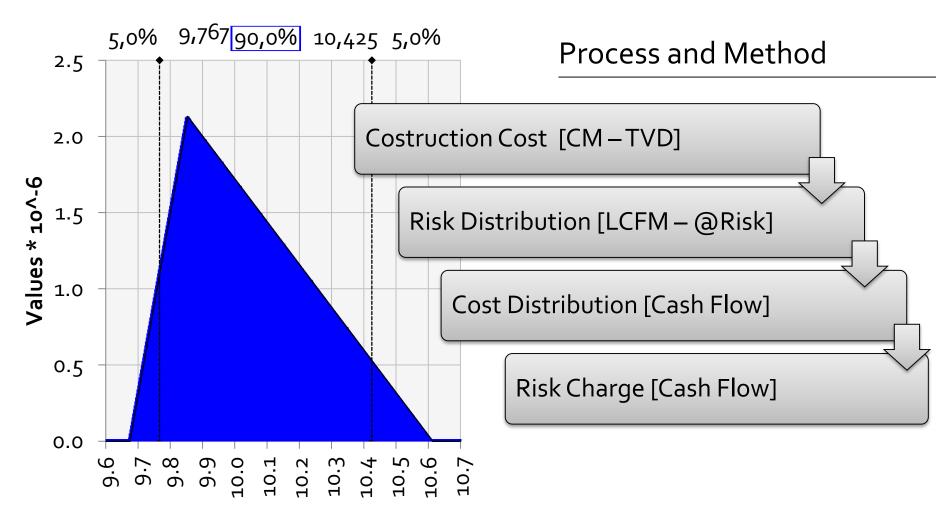
Operation Phase :

Risk on Deviant O+M Costs Risk on Deviant Replacement Costs Risk on Deviant Additional Income

Construction Cost

Probability Distribution

A



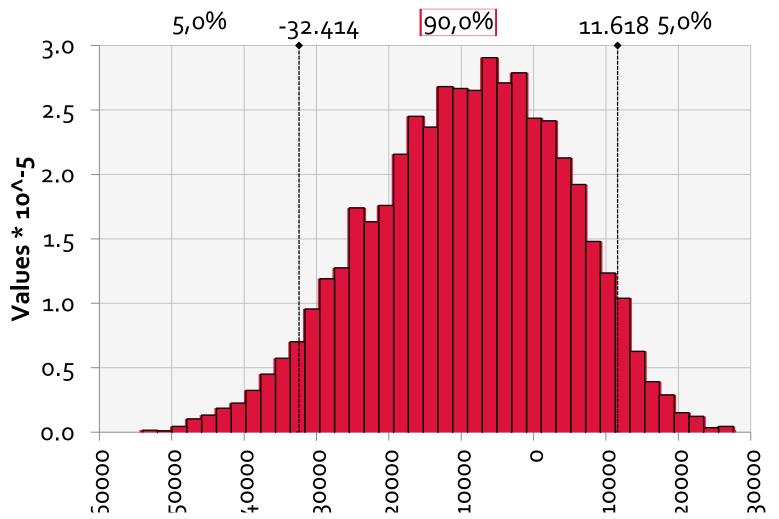
Million Dollar

Probability Distribution

E

Risk Charge per Year

A



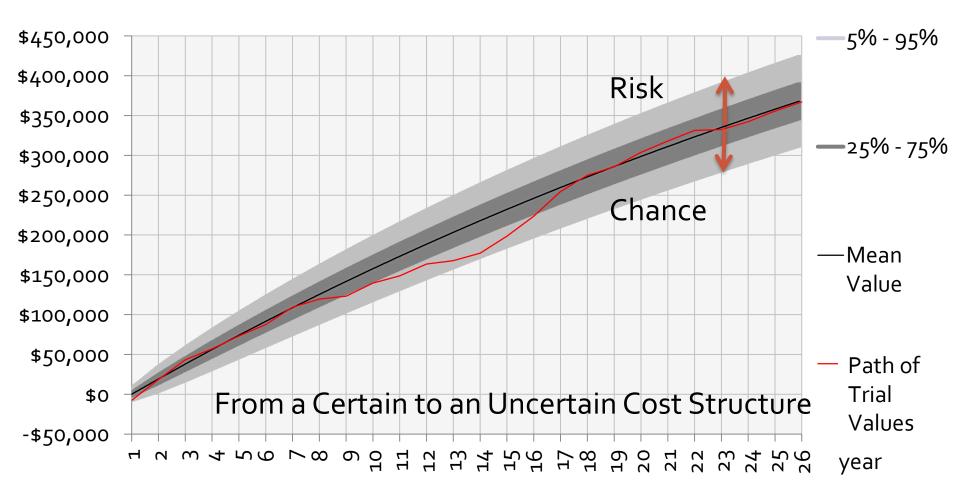
MEP

CM

Risk Charge Operating Phase

E

A



ΛFΡ

Debt Services Coverage Ratio

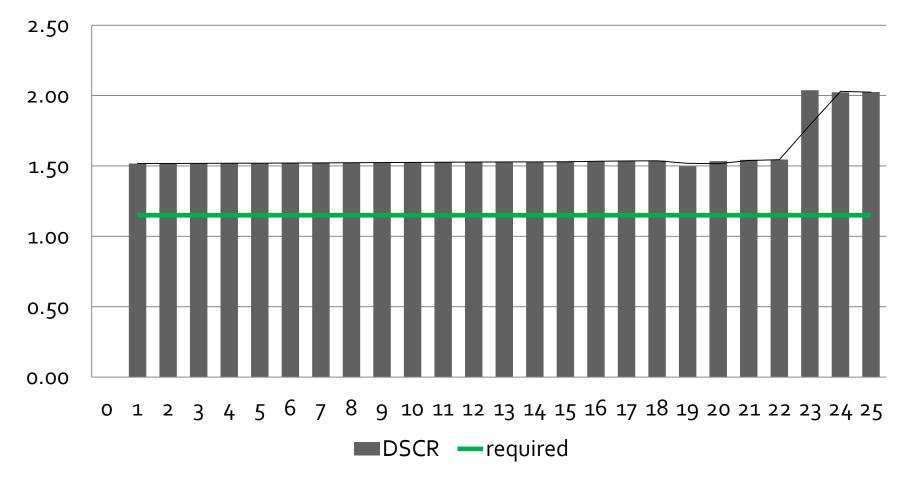
E

A

DSCR

ЛFР

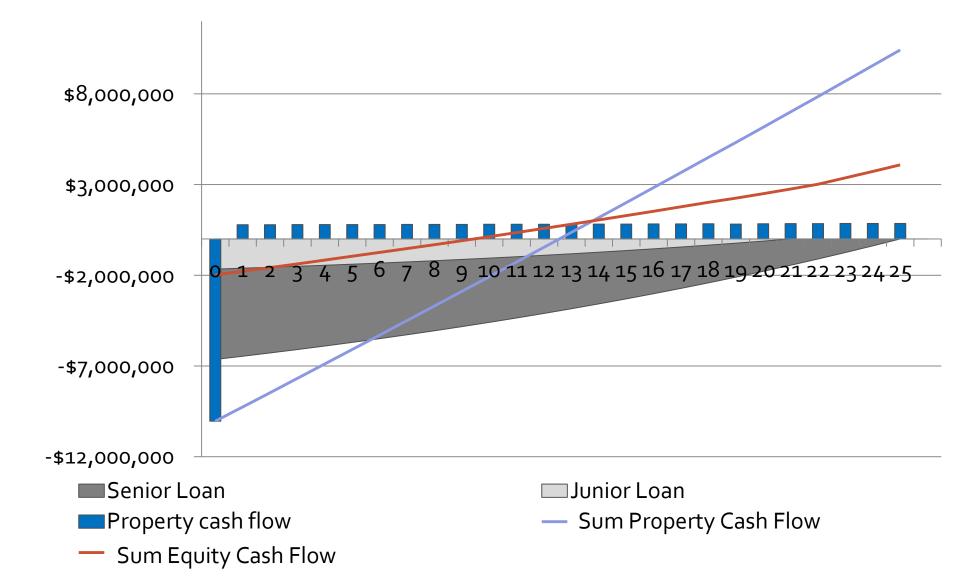
^FM



Cash Flow

E

A



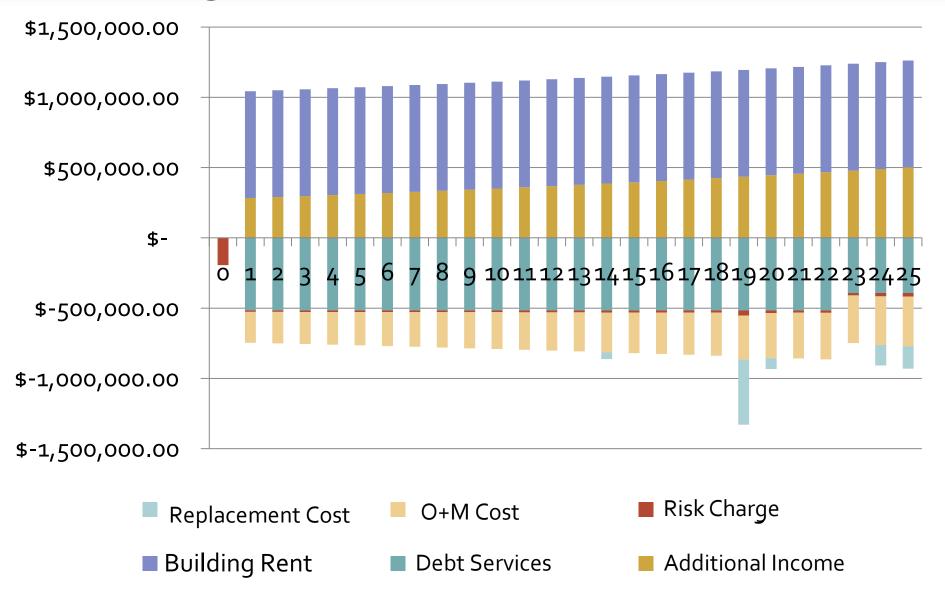
ЛFР

CN

Earnings / Expenses

E

A

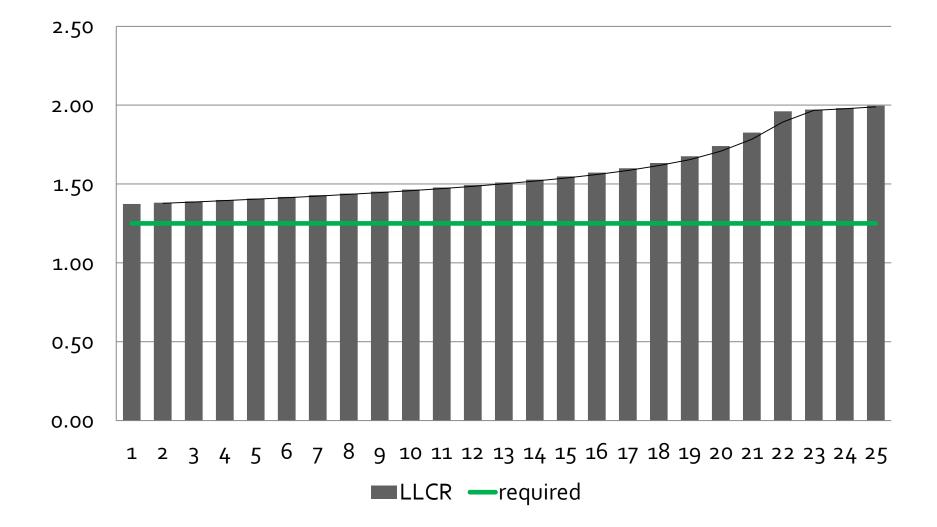


ИFР

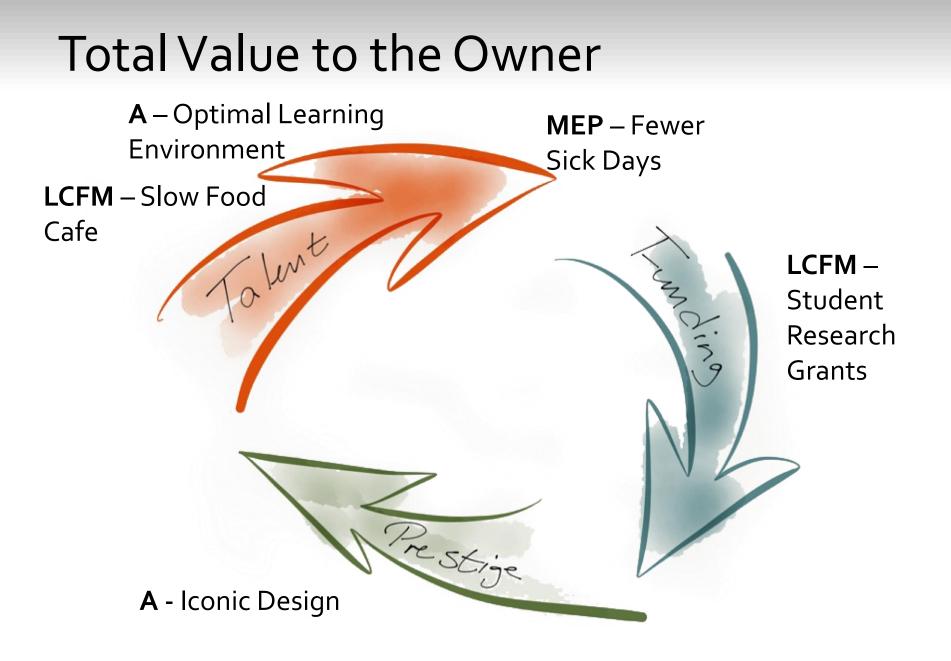
CM

Loan Life Coverage Ratio

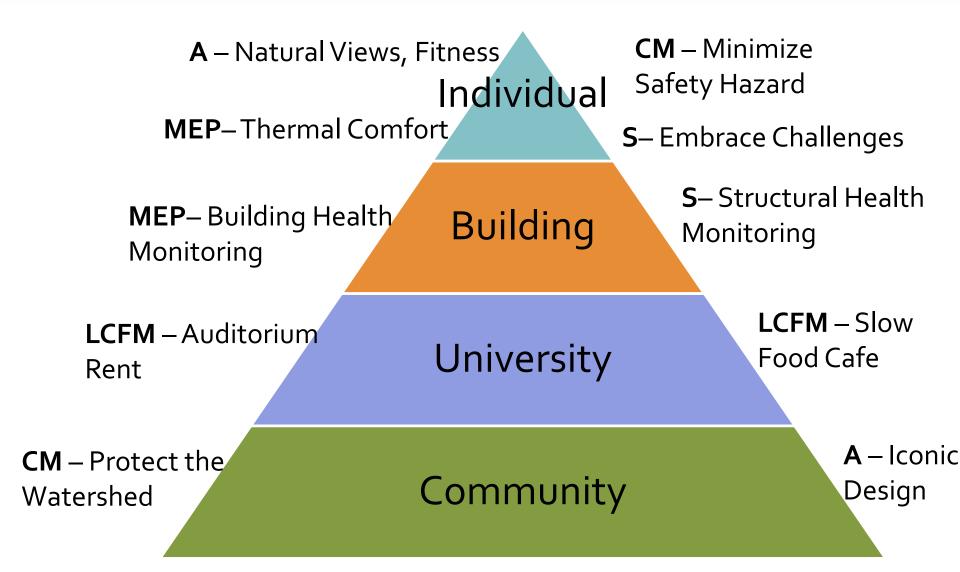
A



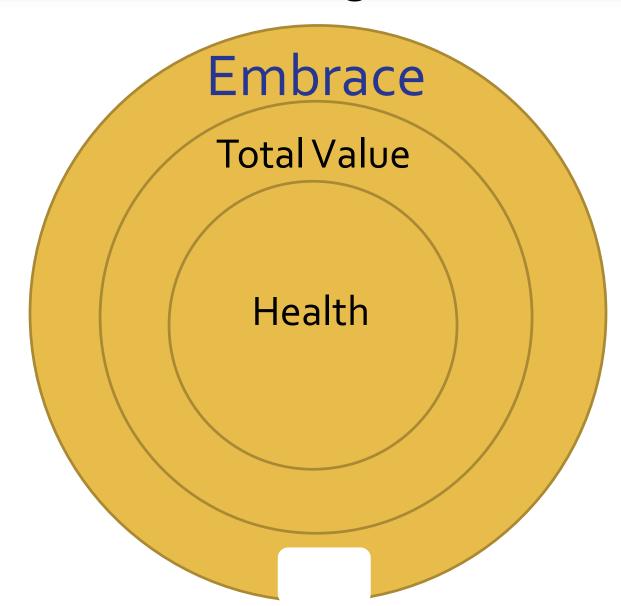
IFP



Hierarchy of Health



Embrace the Challenges

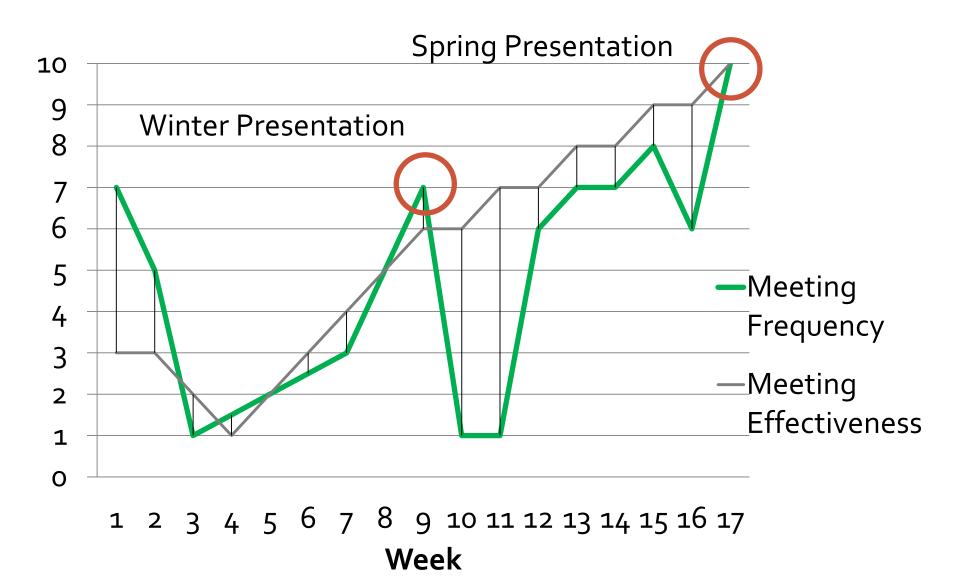


Team Process – Team Meeting

MEP

Ē

Ą



CM

Team Process – Software Challenge

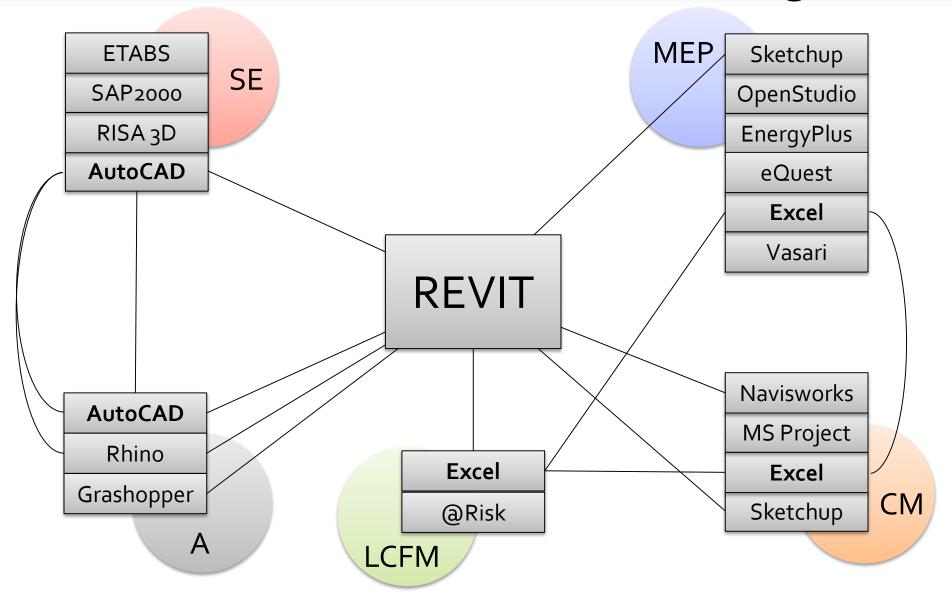
MEP

CM

CFM

Ē

A



Jingxuan: Embrace the Challenge

Dominik: Keep asking, otherwise you never get your input

Propose your ideas with more than words --- easier to understand - Jakob

> Yue: There is always a solution to everything

cas: Visualize Perspective

Jinzhi: No one read your minds. Think something, say something



Dominik: Höre niemals auf

nachzufragen, anderenfalls bekommst du keine Ergebniss Foreslå dine ideer med mere end ord... Det er nemmere at forstå! - Jakob

> 华悦:一切问 题都可以解 决

cas: Visualize Perspective



王近知:不要让别人解读你的想法

A Special Thanks to:

E

Course Director

Ą

Renate Fruchter

Course Assistants

Maria Frank Junji Ma

Owners

Fernando Castillo Ronnie Haagensen Andrej Kurent Mentors

Greg Luth Kyle Adams John Nelson Luis Rivera Sarah Russell-Smith Björn Wündsch Forrest Peterson Nolan Milord Fernando Castillo

Mentors

CM

Eduardo Miranda Glenn Katz William Kymmell David Bendet Eric Kneer Matthias Ehrlich

CFN

... and everyone who has helped us along the journey with great advice, opinions, and feedback.