

Specifying and Solving Robust Empirical Risk Minimization Problems Using CVXPY

Eric Luxenberg¹ · Dhruv Malik² · Yuanzhi Li² · Aarti Singh² · Stephen Boyd¹

Received: 8 June 2023 / Accepted: 6 July 2024 © The Author(s), under exclusive licence to Springer Science+Business Media, LLC, part of Springer Nature 2024

Abstract

We consider robust empirical risk minimization (ERM), where model parameters are chosen to minimize the worst-case empirical loss when each data point varies over a given convex uncertainty set. In some simple cases, such problems can be expressed in an analytical form. In general the problem can be made tractable via dualization, which turns a min-max problem into a min-min problem. Dualization requires expertise and is tedious and error-prone. We demonstrate how CVXPY can be used to automate this dualization procedure in a user-friendly manner. Our framework allows practitioners to specify and solve robust ERM problems with a general class of convex losses, capturing many standard regression and classification problems. Users can easily specify any complex uncertainty set that is representable via disciplined convex programming (DCP) constraints.

Keywords Robust optimization \cdot Convex optimization \cdot Empirical risk minimization \cdot DCP

Mathematics Subject Classification 90C25 · 90C17 · 90C47

Communicated by Olivier Fercoq.

Eric Luxenberg ericsagerlux@gmail.com

> Dhruv Malik dhruvm@andrew.cmu.edu

Yuanzhi Li yuanzhil@andrew.cmu.edu

Aarti Singh aartisingh@cmu.edu

Stephen Boyd boyd@stanford.edu

- ¹ Stanford University, Stanford, CA 94305, USA
- ² Carnegie Mellon University, Pittsburgh, PA 15213, USA

1 Robust Empirical Risk Minimization

Robust optimization is used in mathematical optimization, statistics, and machine learning, to handle problems where the data is uncertain. In this note we consider the robust empirical risk minimization (RERM) problem

minimize
$$\sum_{i=1}^{n} \sup_{x_i \in \mathcal{X}_i} f(x_i^T \theta - y_i)$$

subject to $\theta \in \Theta$, (1)

with variable $\theta \in \mathbf{R}^d$. Here, $\Theta \subseteq \mathbf{R}^d$ is closed and convex, $\mathcal{X}_i \subset \mathbf{R}^d$ is compact and convex for each $i = 1, ..., n, f : \mathbf{R} \to \mathbf{R}$ is convex and $\{x_i, y_i\}_{i=1}^n$ is a dataset. The objective is to find $\theta \in \Theta$ that minimizes the worst-case value of $\sum_{i=1}^n f(x_i^T \theta - y_i)$ over all possible x_i in the given uncertainty sets \mathcal{X}_i . Beyond convexity, we will assume that f is either non-increasing, or f is non-decreasing on \mathbf{R}_+ and a function of the absolute value of its argument, *i.e.*, f(z) = f(|z|).

Examples Our assumptions capture a wide range of loss functions in both regression and classification, including the following.

- Finite p-norm loss. $f(z) = |z|^p$ for $1 \le p < \infty$.
- Huber loss. $f(z) = \frac{1}{2}z^2$ for $|z| \le \delta$, and $f(z) = \delta |z| \frac{\delta^2}{2}$ for $|z| > \delta$, where $\delta > 0$ is a parameter.
- *Hinge loss.* $f(z) = \max(0, 1 z)$.
- Logistic loss. $f(z) = \log(1 + \exp(-z))$.
- Exponential loss. $f(z) = \exp(-z)$.

Our formulation includes the case of using hinge, logistic, or exponential loss for binary classification, by solving (1) with the transformed dataset $\{y_i x_i, 0\}$.

1.1 Solving RERM Problems

The problem (1) is convex, but not immediately tractable because of the suprema appearing in the worst-case loss terms. It can often be transformed to an explicit tractable form that does not include suprema.

Analytical Cases In some simple cases we can directly work out a tractable expression for the worst-case loss. As a simple example, consider $X_i = \{x_i \mid ||x_i - \tilde{x}_i||_2 \le \rho\}$, where $\rho > 0$. When f is non-increasing, the worst-case loss term is

$$\sup_{x_i \in \mathcal{X}_i} f(x_i^T \theta - y_i) = f(\tilde{x}_i^T \theta - y_i - \rho \|\theta\|_2).$$

When f is non-decreasing on \mathbf{R}_+ with f(z) = f(|z|), the worst-case loss term is

$$\sup_{x_i \in \mathcal{X}_i} f(x_i^T \theta - y_i) = f(|\tilde{x}_i^T \theta - y_i| + \rho \|\theta\|_2).$$

Both righthand sides are explicit convex expressions that comply with the disciplined convex programming (DCP) rules. This means they can be directly typed into domain specific languages (DSLs) for convex optimization such as CVXPY [5].

Dualization For more complex uncertainty sets the problem (1) can still be transformed to a tractable form, using *dualization* of the suprema apprearing in the worst-case loss terms. This dualization process converts the suprema in (1) to infima, so that the problem can be solved by standard methods as a single minimization problem. Unfortunately, this dualization procedure is cumbersome and error-prone. Many practitioners are not well versed in this procedure, limiting its use to experts. Moreover, a key step in this procedure involves writing down a conic representation of X_i . Such a calculation is antithetical to the spirit of DSLs such as CVXPY, which were introduced precisely to alleviate users of this burden.

Automatic Dualization Via CVXPY In this note we show how CVXPY can be used to conveniently solve (1) with just a few lines of code, even when the uncertainty sets X_i are complicated. We also demonstrate how DSP, a recent DSL for disciplined saddle programming [8] that is based on CVXPY, can solve the RERM problem (1) with the same ease and convenience. In both approaches no explicit dualization is needed, and the code is short and naturally follows the math. We demonstrate our approach with a synthetic regression example that, however, uses real data, where the uncertainty sets are intervals intersected with a Euclidean ball.

1.2 Previous and Related Work

Robust Optimization and Saddle Problems Robust optimization is an approach that takes into account uncertainty, variability or missing-ness of problem parameters [2]. Saddle problems are robust optimization problems that include the partial supremum or infimum of convex-concave saddle functions. While (1) is not a priori a saddle problem, we can solve it via DSP [8], a recently introduced DSL for saddle programming. *RERM* In machine learning and statistics, it is common to learn a robust predictor or classifier by solving (1) with appropriate choices of f, \mathcal{X}_i [3, 6, 10, 11]. When each \mathcal{X}_i has benign structure, then (1) admits convenient reformulation for many choices of f [4]. As an example, such reformulations have been applied to learn linear regression functions when the feature matrix has missing data, and the features are known to lie with high probability in an ellipsoid, so that (1) is easily written as an SOCP [1, 9]. However, when \mathcal{X}_i is not a simple set such as an ellipsoid or box, then prior techniques reformulate (1) by writing \mathcal{X}_i in conic form and then dualizing [2].

2 Reformulating the RERM Problem

Throughout, our only requirement on the uncertainty sets \mathcal{X}_i is that each is a compact, convex set that can be expressed via DCP constraints. This includes canonical scenarios, such as when \mathcal{X}_i is a polytope, or is a norm ball centered at a nominal value. But it also includes many complex uncertainty sets, such as the intersection of a norm ball and a polytope. We now reformulate (1) in a manner that permits easy specification and solution via CVXPY, under various monotonicity assumptions on f. Recall that the support function of a non-empty closed convex set C is given by $\mathcal{S}_C(\theta) = \sup\{x^T \theta : x \in C\}$, which is a fundamental object in convex analysis [4].

Introducing the epigraph variables $c \in \mathbf{R}^n$, the problem (1) is straightforwardly equivalent to

minimize
$$\sum_{i=1}^{n} c_i$$

subject to $\theta \in \Theta$,
 $\sup_{x_i \in \mathcal{X}_i} f(x_i^T \theta - y_i) \le c_i, \quad i = 1, ..., n,$
(2)

with variables $c \in \mathbf{R}^n$, $\theta \in \mathbf{R}^d$. We now use the assumptions on f to rewrite the constraints $\sup_{x_i \in \mathcal{X}_i} f(x_i^T \theta - y_i) \le c_i$ in a tractable form.

Loss f is non-increasing. If f is non-increasing, then introducing an auxiliary variable z_i shows that

$$\sup_{x_i \in \mathcal{X}_i} f(x_i^T \theta - y_i) \le c_i$$

$$\iff f\left(\inf_{x_i \in \mathcal{X}_i} x_i^T \theta - y_i\right) \le c_i$$

$$\iff \inf_{x_i \in \mathcal{X}_i} x_i^T \theta - y_i \ge z_i, \quad f(z_i) \le c_i$$

$$\iff \sup_{x_i \in \mathcal{X}_i} -x_i^T \theta + y_i \le -z_i, \quad f(z_i) \le c_i.$$

So, after eliminating the epigraph variable c from (2), we have shown (1) is equivalent to

minimize
$$\sum_{i=1}^{n} f(z_i)$$

subject to $\theta \in \Theta$,
 $S_{\chi_i}(-\theta) + y_i \le -z_i, \quad i = 1, \dots, n,$ (3)

with variables $z \in \mathbf{R}^n$, $\theta \in \mathbf{R}^d$. Typical classification losses, such as the hinge, logistic and exponential losses, are non-increasing.

Loss f is non-decreasing on \mathbf{R}_+ and f(a) = f(|a|). If f is monotone on nonnegative arguments, and depends only on its argument through the absolute value, then introducing the auxiliary variable z_i shows that

$$\sup_{x_i \in \mathcal{X}_i} f(x_i^T \theta - y_i) \le c_i$$

$$\iff f\left(\sup_{x_i \in \mathcal{X}_i} |x_i^T \theta - y_i|\right) \le c_i$$

$$\iff \sup_{x_i \in \mathcal{X}_i} |x_i^T \theta - y_i| \le z_i, \quad f(z_i) \le c_i$$

$$\iff \sup_{x_i \in \mathcal{X}_i} x_i^T \theta - y_i \le z_i, \quad \sup_{x_i \in \mathcal{X}_i} -x_i^T \theta + y_i \le z_i, \quad f(z_i) \le c_i.$$

🖄 Springer

So, after eliminating the epigraph variable c from (2), we have shown (1) is equivalent to

minimize
$$\sum_{i=1}^{n} f(z_i)$$

subject to $\theta \in \Theta$,
 $S_{\chi_i}(\theta) - y_i \le z_i, \quad i = 1, ..., n,$
 $S_{\chi_i}(-\theta) + y_i \le z_i, \quad i = 1, ..., n,$
(4)

with variables $z \in \mathbf{R}^n$, $\theta \in \mathbf{R}^d$. Typical regression losses, such as *p*-norm and Huber losses, satisfy this requirement on *f*.

CVXPY Code The robust constraints in (3) and (4) include suprema over \mathcal{X}_i of bilinear forms involving x_i , θ . While this ostensibly requires dualization to handle, the CVXPY transform |SuppFunc| allows one to easily specify the support function $\mathcal{S}_C(\theta)$ of a set *C* created via DCP constraints. Since this function is already implemented in CVXPY, we can directly specify the robust constraints in (3) and (4) without additional reformulation or dualization. As an example, we depict below the CVXPY code that specifies and solves (4) with $f = |\cdot|^2$ and $\Theta = \mathbf{R}^d$, which is a robust least squares problem. For convenience, we assume *y* has already been specified as |y|.

```
import cvxpy as cp
<sup>2</sup> from cvxpy.transforms.suppfunc import SuppFunc
4 theta, z = cp.Variable(d), cp.Variable(n)
 constraints = []
 for i in range(n):
      # Create variables for uncertainty set
8
      x = cp.Variable(d)
9
      # Construct uncertainty set containing x (filled in
     by user)
      local_constraints = []
      # Implement the support function of the uncertainty
14
     set
      G1 = SuppFunc(x, local_constraints)(theta)
      G2 = SuppFunc(x, local_constraints)(-theta)
      # Store robust constraints
18
      constraints.append(G1 - y[i] <= z[i])</pre>
      constraints.append(G2 + y[i] <= z[i])
22 obj = cp.Minimize(cp.sum squares(z))
23 prob = cp.Problem(obj, constraints)
24 prob.solve()
```

To fully specify the problem, the user only needs to describe the uncertainty set \mathcal{X}_i for each $i = 1, \ldots, n$ in Line 12, in terms of the x instantiated in Line 9. This is done exactly as one would typically do for any Variable in CVXPY. If, for example, \mathcal{X}_i was the intersection of the Euclidean unit ball, the non-negative orthant, and the set of vectors whose first coordinate is 0.25, then replacing Line 12 with the code block below is sufficient.

```
12 local_constraints = [x >= 0, cp.sum_squares(x) <= 1, x
[0] == 0.25]</pre>
```

This manner of expressing \mathcal{X}_i is thus natural, user-friendly and directly follows the math.

Alternatively, one may recognize that the constraints in (3) and (4) include the partial suprema of a convex-concave saddle function. Since DSP was designed to solve saddle problems, and a bilinear function is an atom in DSP, we can use DSP to solve (3) and (4) with the same convenience and ease. All that is required is importing DSP via from dsp import *, and replacing lines 8-16 above with the code block below.

```
* # Creating local variables for uncertainty set
x1, x2 = LocalVariable(d), LocalVariable(d)
# Create bilinear form of theta and x
g1, g2 = saddle_inner(theta, x1), saddle_inner(-theta,
x2)
# Construct uncertainty set containing x (filled in by
user)
10 local_constraints1 = []
10 local_constraints2 = []
# Take suprema over x
19 G1 = saddle_max(g1, local_constraints1)
20 G2 = saddle_max(g2, local_constraints2)
```

For the user's convenience, in the Appendix we present a helper Python function that automatically converts problems of the form (1) to problems of the form (3) and (4).

3 Example

We consider the problem of predicting nightly Airbnb rental prices in London, from different features such as coordinates, distance from city center, and neighborhood restaurant quality index. We will consider a simulated hypothetical case where we do not have full acess to the rentals' location. We will use robust regression to handle the uncertain location features. We can then use uncertainty sets for the unknown locations,

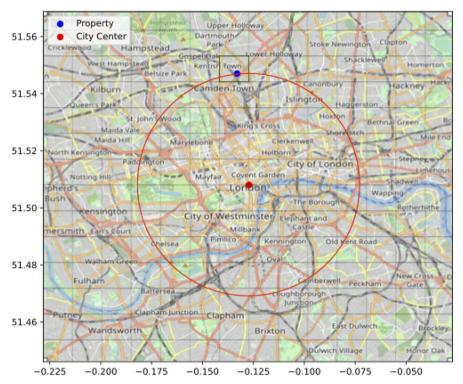


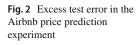
Fig. 1 A visualization of D_i and S_i for a particular rental *i*. The large disk around the red dot corresponds to D_i . The square containing the blue dot corresponds to S_i . The overlap of the square and the disk corresponds to $D_i \cap S_i$

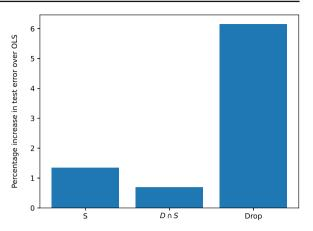
allowing us to illustrate the ease of specifying RERM problems with our framework. This example is artificial, but does use real original data. We do not advocate using robust regression in particular for this problem; replacing each unknown location with a center of the uncertainty set performs nearly as well as the best robust regression method, and is much simpler. The code to reproduce this example is available at

https://github.com/cvxgrp/rerm_code.

Data We begin with a curated dataset from London [7], and remove rentals with prices exceeding 1000 Euros and those located more than 7 km from the city center, resulting in a dataset of 3400 rows and 20 columns. We then remove categorical features and randomly sub-sample to obtain a training set with 1000 data points and test data set with 500 data points. The training feature matrix is $X \in \mathbf{R}^{1000 \times 9}$, with rows x_i^T . The first two columns of X correspond to the longitude and latitude respectively. Our baseline predictor of rental price is a simple linear ordinary least squares (OLS) regression based on all 9 features. Its test RMS error is 138 euros.

Hidden Location Features To illustrate our method, we imagine a case where rental owners have elected to not release the exact longitude and latitude of their properties. (While not identical to this example, Airbnb does in fact mask rental locations.) We





grid London into 1 km by 1 km squares, and for each rental only give the square S_i it is located in. This generates an uncertainty set for data point *i* given by

$$\mathcal{X}_i^S = \{ x \in \mathbf{R}^9 \mid x_{1:2} \in S_i, \ x_{3:9} = X_{3:9}^i \}.$$

We also know the distance of each rental from the city center $c \in \mathbf{R}^2$, denoted by d_i . Using this, we can consider a more refined uncertainty set

$$\mathcal{X}_i^{S\cap D} = \mathcal{X}_i^S \cap D_i,$$

where $D_i = \{x \in \mathbb{R}^9 \mid ||x_{1:2} - c||_2 \le d_i\}$. See Fig. 1 for a visualization of these uncertainty sets.

We solve (4) with squared loss $f = |\cdot|^2$ and the two choices of the uncertainty sets described above. These choices correspond to using square or disk-intersected-with-square uncertainty sets for the missing coordinates. Note that the square uncertainty set combined with the quadratic loss is a special case where we can derive an analytical form for the worst-case loss. However, the analytical form is lost once we intersect the square with the disk.

Comparing the Methods We depict the performance of the two RERM predictors, as well as a predictor that completely ignores coordinate information, in Fig. 2. Our performance metric is the mean squared error on the test set, in excess of the baseline OLS predictor trained on *X* without any missing entries.

We observe that the dropping scheme, denoted as Drop in Fig. 2, performs the worst. The robust predictors that use square uncertainty sets (denoted as S) and the intersected uncertainty sets (denoted as $S \cap D$) outperform the others. The robust predictor that uses uncertainty sets $S \cap D$ outperforms the robust predictor that uses only S. Indeed, its performance is nearly as good as the OLS predictor baseline that has access to all the columns of X. These intersected uncertainty sets are complex and do not admit the sort of convenient reformulation afforded by using square or disk uncertainty sets. Yet, our framework allows us to handle these uncertainty sets conveniently, and hence obtain less conservative predictors.

Appendix

In this section, we present a helper function that automatically converts problems of the form (1) to problems of the form (3) and (4). This helper function requires the user to pass as inputs the CVXPY variables, constraints and loss function that define (1), and is presented below. The code is available at

https://github.com/cvxgrp/rerm_code.

```
from typing import Callable, List
2 import cvxpy as cp
3 import numpy as np
4 from cvxpy.transforms.suppfunc import SuppFunc
 def form rerm(
6
      f: Callable,
      y: np.ndarray,
      theta: cp.Variable,
0
      theta_constraints: List[cp.Constraint],
      xs: List[cp.Variable],
      x_constraints: List[List[cp.Constraint]],
     mode: str
 ):
14
      . . .
15
      Args:
          f: a convex function
          y: a vector of length n
18
          theta: a CVXPY variable
          theta constraints: a list of constraints on
20
     theta
          xs: a list of n scalar CVXPY variables
          x constraints: a list of n lists of constraints
     on xs
          mode: "non_increasing" or "
     non_decreasing_sym_abs"
24
      Returns:
          A CVXPY problem instance of the robust ERM
26
          problem.
      . . .
28
      n = len(xs)
      assert theta.ndim <= 1
30
      assert n == len(x_constraints) == len(y)
      z = cp.Variable(n)
      obj = 0.0
34
```

```
constraints = theta_constraints
      for i in range(n):
          obj += f(z[i])
38
          G = SuppFunc(xs[i], x_constraints[i])
          if mode == "non_increasing":
               constraints += [
                   G(-theta) + y[i] \leq -z[i],
42
               1
          elif mode == "non decreasing sym abs":
44
               constraints += [
                   G(theta) - y[i] \leq z[i],
                   G(-\text{theta}) + y[i] \leq z[i],
               1
          else:
              raise NotImplementedError
      prob = cp.Problem(cp.Minimize(obj), constraints)
      return prob
```

We emphasize that the loss function f provided by the user is not verified to have the claimed curvature properties specified in the mode argument. It is impossible to verify this in general, so the user must be careful to provide a loss function that has the correct curvature properties. We also mention that the user is not limited to pass in a loss function f that is a CVXPY atom. Instead, the user has the flexibility to create a loss function that is a composition of several CVXPY atoms, as follows.

```
1 def f(x: cp.Variable):
2    """
3 An example non-decreasing convex function of the
    magnitude of x.
4 This is how a user can specify a arbitrary convex
    function.
5    """
6    return cp.square(cp.power(cp.abs(x), 1.5))
```

Acknowledgements Stephen Boyd was partially supported by ACCESS (AI Chip Center for Emerging Smart Systems), sponsored by InnoHK funding, Hong Kong SAR, and by Office of Naval Research Grant N00014-22-1-2121. This material is based upon work supported by the National Science Foundation Graduate Research Fellowship Program under Grant No. DGE1745016. Any opinions, findings, and conclusions or recommendations expressed in this material are those of the authors and do not necessarily reflect the views of the National Science Foundation. This work was also supported by the AI Institute for Resilient Agriculture (NSF-USDA Award Number 2021-67021-35329).

Data availability The data used to reproduce our results is available at https://zenodo.org/record/4446043#. Y9Y9ENJBwUE.

References

- 1. Aghasi, A., Feizollahi, M., Ghadimi, S.: Rigid: Robust linear regression with missing data (2022). https://arxiv.org/abs/2205.13635
- Ben-Tal, A., El Ghaoui, L., Nemirovski, A.: Robust Optimization. Princeton University Press, Princeton (2009)
- Bertsimas, D., Brown, D., Caramanis, C.: Theory and applications of robust optimization. SIAM Rev. 53(3), 464–501 (2011)
- 4. Boyd, S., Vandenberghe, L.: Convex Optimization. Cambridge University Press, Cambridge (2004)
- Diamond, S., Boyd, S.: CVXPY: a Python-embedded modeling language for convex optimization. J. Mach. Learn. Res. 17, 1–5 (2016)
- El Ghaoui, L., Lebret, H.: Robust solutions to least-squares problems with uncertain data. SIAM J. Matrix Anal. Appl. 18, 1035–1064 (1997)
- 7. Gyódi, K., Nawaro, L.: Determinants of Airbnb prices in European cities: a spatial econometrics approach. Tour. Manag. **86**, 104319 (2021)
- Schiele, P., Luxenberg, E., Boyd, S.: Disciplined saddle programming. Transactions on Machine Learning Research, pp. 2835–8856 (2024). https://openreview.net/forum?id=KhMLfEIoUm
- Shivaswamy, P.K., Bhattacharyya, C., Smola, A.J.: Second order cone programming approaches for 336 handling missing and uncertain data. J. Mach. Learn. Res. 7, 1283–1314 (2006)
- Xu, H., Caramanis, C., Mannor, S.: Robust regression and lasso. In: Advances in Neural Information Processing Systems, pp. 1485–1510 (2008)
- Xu, H., Caramanis, C., Mannor, S.: Robustness and regularization of support vector machines. J. Mach. Learn. Res. 10, 1485–1510 (2009)

Publisher's Note Springer Nature remains neutral with regard to jurisdictional claims in published maps and institutional affiliations.